2014 D-20 District of Columbia (DC)
Corporate Franchise Tax **Forms and Instructions**

Secure - Accurate - Convenient ...

DISTRICT OF COLUMBIA



- Any payment that exceeds \$5,000 or more per period must be paid electronically.
- Make tax payments electronically with e-check, ACH Credit, ACH Debit and Credit Card. Visit www.taxpayerservicecenter.com
- When making a payment with your D-20 please use the voucher (D-2030P) provided.

What's New:

- Alternative Fuel Infrastructure Installation and Alternative Fuel Vehicle Conversion Credits
 There are two non-refundable business credits added to the Schedule UB for alternative
 infrastructure installation and alternative fuel vehicle conversion. See instructions pages 13,
 14, and DC Code §47-1807.10 and §47-1807.11 for details.
- Lines 37, 38, and 39 on page 2 of the D-20 form have been re-arranged to better present the calculation for underpayment of estimated tax.
- Line 47 of the D-20 form has been changed. The FAS 109 Deduction has been removed. Line 47 is now "Underestimated penalty (Fill In Oval if D-2220 attached)".
- Schedule F on page 4 of the D-20 form has been modified to include sum of factors lines for Columns 1 and 2 of Schedule F.
- Supplemental Information "Did you file an annual ballpark fee return?" question has been added to the Supplemental Information section of the D-20 form. (Page 6)

Clarification:

• Line 33 Clarification - Add the post-apportioned distributive share of the UB salary allowance attributable to the partner under DC Code §47-1803.03(a)(11) and the UB exemption amount attributable to the partner under DC Code §47-1808.04 on Line 33 of the D-20. If filing a combined report, this amount will be reflected as an addition under the partner's column on Line 33 of Schedule 1 of the combined report.

Also you must include a statement to reflect the specific amounts for each of the items listed below:

- Portion of Line 29(c) attributable to DC
- Portion of UB salary allowance attributable to DC
- Portion of UB exemption attributable to DC

Contents	
Who must file a Form D-20?	4
Which other DC forms may corporations need to file?	5
When are your taxes due?	5
Filing your return	5
Payment options	6
Penalties and interest	6
Explanation of terms	8
Instructions for the 2014 Form D-20	8
Form D-20 Corporation Franchise Tax Return	17
Worldwide Combined Reporting Election Form	23
Schedule UB Business Credits	25
D-2220 Underpayment of Estimated Franchise Tax by Businesses	37
Form D-2030P Payment Voucher	39
Form FR-128 Extension of Time to File a DC Franchise or Partnership Return	41
Form D-20 NOL Net Operating Loss Deduction for Tax Years before 2000	43
Form D-20 NOL Net Operating Loss Deduction for Tax Year 2000 and Later	45
Need assistance? Back Co	over

Note: At the time this tax package went to print, line references to federal tax forms were correct.

General Instructions for the D-20

Who must file a Form D-20?

Generally, every corporation or financial institution must file a Form D-20 (including small businesses, professional and S corporations) if it is carrying on or engaging in any trade, business, or commercial activity in the District of Columbia (DC) and/or receiving income from DC sources including activities in DC that benefit an affiliated entity of the taxpayer.

If you perform services in DC for subsidiary corporations, you are carrying on a trade or business.

A corporation that engages an independent agent or a representative who solicits orders in DC for more than one principal and who holds himself/herself out as such must file a DC Form D-20.

Treat income from sales of tangible personal property or services to the United States Government as income from a DC source unless the:

- Corporation's principal place of business is outside DC;
- Property is delivered from outside DC; and
- Property is for use outside DC.

For District tax purposes, an S corporation is a C corporation. Therefore, it must file form D-20 and prepare all the schedules on the D-20. The fact that an S corporation does not have similar schedules on the federal form should not be considered as a relief for an S corporation from completing the schedules on the D-20.

You might not have to file a Form D-20 if the corporation has been granted an exemption by the DC Office of Tax and Revenue (OTR). If you are an exempt organization with unrelated business income, as defined in the Internal Revenue Code (IRC) §512, you must file a Form D-20, by the 15th day of the fifth month after the end of your tax year. You are required to pay at least the minimum tax even if your tax is less than the minimum tax.

Minimum Tax

The minimum tax is \$250 if DC gross receipts are \$1M or less. Minimum tax is \$1,000 if DC gross receipts are greater than \$1M. DC Gross receipts for purposes of minimum tax includes District gross receipts that are derived from any activity such as sales, rents, services, commissions, etc., from any source within the District. Gross receipts are determined without deduction of any expenses.

See Minimum Tax Liability Gross Receipts Worksheet (MTLGR) below. You must complete Schedule F even if your operation is 100% in the District.

•	oss Receipts (MTLGR) Worksheet and only for minimum tax due is computed as follows:
1 Amount from numerator of DC sales apportionment factor from Schedule F, Line 3, Column 2 of D-20 or D-30	1 \$
2 Add the adjusted basis of any property sold for which the gain is included in Line 1	2 \$
3 Add Non-Business income allocated to DC reported per D-20 Line 33 or D-30, Line 30	3 \$
4 Total DC Gross Receipts (Add Lines 1, 2 and 3)	4 \$

Minimum Tax

The minimum tax is \$250.00 if the amount on Line 4 above is \$1,000,000 or less

The minimum tax is \$1,000.00 if the amount on Line 4 above is greater than \$1,000,000

Which other DC forms or Schedules may corporations need to file?

<u>To download DC tax forms, visit www.taxpayerservicecenter.com and click on Tax Forms/Publications.</u>

Business Non-Refundable and Refundable Credits, Schedule UB

The various non-refundable and refundable credits available to businesses have been consolidated on Schedule UB. The total non-refundable credits from Schedule UB, Line 8 are reported on Line 38 of the D-20. The total refundable credits from Schedule UB, Line 11 are reported on Line 41(c).

FR-128, Extension of Time to File a DC Franchise or Partnership Return

You may request an extension of time to file your return by filing DC Form FR-128 (copy included in this booklet) no later than the return due date. An extension of time to file is not an extension of time to pay. You must pay any tax liability with the extension request, otherwise the request will be denied and you may be subject to penalties for failure to file or failure to pay. Do not use the federal extension form for DC tax purposes. For combined report filers, the designated agent shall file.

D-20ES, Declaration of Estimated Franchise Tax for Corporations

A corporation must file a declaration of estimated franchise tax if it expects its DC franchise tax liability to exceed \$1000 for the taxable year. See the Form D-20ES booklet, Declaration of Estimated Franchise Tax for Corporations, for payment vouchers and details. You will automatically be assessed a penalty for any underpayment of DC estimated tax.

Note: Electronic payment required. If your payment exceeds \$5,000 within a period, you must pay electronically. Visit www.taxpayerservicecenter.com.

D-2220 Underpayment of Estimated Franchise Tax By Businesses

You will be charged a penalty of 10 percent per year, compounded daily, on underpayments of estimated franchise tax installment payments. The charge is computed from the installment payment due date to the date the tax is paid. It is in addition to the penalty imposed for false statements. The 10 percent penalty will be assessed automatically by OTR's integrated tax system. For additional information, see Form D-2220, Underpayment of Estimated Franchise Tax by Businesses. Attach a completed Form D-2220 with your D-20.

FR-399 Qualified High Technology Companies (QHTC)

If you are a QHTC, you may be eligible for certain tax credits. You must file certain forms to claim these credits. For forms and details, see Publication FR-399, QHTC. The FR-399 is available online at www.taxpayerservicecenter.com and at 1101 4th Street, SW, Suite W270, Washington, DC 20024. If you are a QHTC, fill in the QHTC oval on page 1 of the D-20 and attach the QHTC-CERT form from the FR-399 to the D-20.

FR-1500 Ballpark Fee

If you have \$5 million or more in annual DC Gross Receipts, you must file and pay the ballpark fee, with Form FR-1500, electronically. For details, visit www.taxpayerservicenter.com, click on 'Business Tax Service Center', and then click on 'Ballpark-Related Fees and Taxes'. Note: Each member of a combined group is responsible for filing and paying its own ballpark fee.

Combined Reporting

The District of Columbia no longer permits consolidated filing for tax years beginning on and after January 1, 2011. For tax years beginning on and after January 1, 2011, a corporation or unincorporated business entity subject to tax in the District of Columbia, engaged in a unitary business with one or more corporations or unincorporated business entities, is required to file a combined report pursuant to D.C. Official Code §47-1805.02a.

Combined reporting is a tax reporting method where all of the members of a unitary group are required to determine their net income based on the activities of the unitary group as a whole. Unitary group members will calculate their taxable net income derived from the unitary business as its apportioned share of the income or loss of the combined group engaged in the unitary business.

A "Unitary business" means a single economic enterprise that is made up either of separate parts of a single business entity or of a commonly owned or controlled group of business entities that are sufficiently interdependent, integrated, and interrelated through their activities so as to provide synergy and mutual benefit that produces a sharing or exchange of value among them and a significant flow of value to the separate parts.

The combined reporting regulations are contained in DC Municipal Regulations (DCMR) Title 9, Taxation and Assessments, §§156 through 176. Examples and Schedules for combined reporting are located on our website at www.taxpayerservicecenter.com under the "Combined Reporting for Business Entities" tab.

When are your taxes due?

Non-exempt organizations must file their return and pay any tax due by:

- Calendar year filer March 15th; or
- Fiscal year filer the 15th day of the third month after the tax year closes.

Exempt organizations must file their return by the 15 th day of the fifth month after the end of their tax year.

If the due date falls on a Saturday, Sunday or legal holiday, the return is due the next business day.

Taxable year

Enter the taxable year ending date on page 1 of the D-20. It can be either a calendar year or a fiscal year. You must receive OTR approval to change your taxable year. Combined report filers shall use the designated agent's tax year.

Filing your return By mail

If mailing a return with a <u>payment</u>, make the check or money order payable to the DC Treasurer. Write your FEIN, D-20, and the tax year on the payment. Staple your payment to the voucher Form D-2030P and fill in the oval for D-20 return. Do not attach the D-2030P and payment to the D-20 return. Send your return and payment to:

Office of Tax and Revenue PO Box 96166 Washington, DC 20090-6166 • If mailing a <u>no payment due or refund</u> return, send the return to:

Office of Tax and Revenue

PO Box 96148

Washington, DC 20090-6148

Mail labels for these two post office boxes are on the back flap of the return envelope included in this booklet.

Send in your original DC return with any schedules, not a copy. Fold your return once. Be sure to keep a copy for your records.

By accessing the DC Electronic Taxpayer Service Center (eTSC)

Corporate taxpayers may file the D-20ES, Declaration of Estimated Franchise Tax for Corporations, or the FR-128, Extension of Time to File a DC Franchise or Partnership Return by accessing the DC eTSC website. There is pre-registration required. Allow 5 - 7 business days for processing. Visit www.taxpayerservicecenter.com for information on completing an eTSC application.

Payment options

Refer to the Electronic Funds Transfer (EFT) Payment Guide available on the DC website at www.taxpayerservicecenter.com for instructions for electronic payments.

Payment options are as follows:

- Electronic check (e-check). E-check is similar to ACH debit, but it is a one-time transaction where the taxpayer provides the banking information at the time of payment instead of storing the information. There is no fee for business e-check payments. eTSC does not allow the use of foreign bank accounts for business e-check.
- ACH Credit. ACH credit is for business taxpayers only. There is no fee charged by OTR, but the taxpayer's bank may charge a fee. The taxpayer directly credits OTR's bank account. A taxpayer does not need to be eTSC registered to use this payment type, and does not need access to the website.

Note: When making ACH Credit payments through your bank, please use the correct tax type code (00250) and tax period ending date (YYMMDD).

- ACH Debit. ACH debit is for registered eTSC business taxpayers only. There is no fee. Taxpayers' bank routing and account numbers are stored within their online eTSC account. This account can be used to pay any existing liability. The taxpayer gives OTR the right to debit the money from their bank account. eTSC does not allow use of foreign bank accounts for business ACH Debit.
- Credit/Debit Card. The taxpayer may pay the amount owed using Visa®, MasterCard®, Discover® or American Express®. You will be charged a fee equal to 2.5% of the tax payment. The fee is paid directly to the District's credit card service provider. Payment is effective on the day it is charged.
- Check or money order. Include a check or money order, payable to the DC Treasurer, with your completed return. Write your Federal Identification Number (FEIN), daytime telephone number, '2014', and 'D-20' on the check or money order. Attach your payment to the Form D-2030P Payment Voucher provided in this booklet. Mail the D-2030P with, but not attached to the D-20 tax return, to:

Office of Tax and Revenue PO Box 96166 Washington, DC 20090-6166 **Note:** Dishonored payments. Make sure your check will clear. You will be charged a \$65 fee if your check is not honored by your financial institution and returned to OTR.

Note: International ACH Transaction (IAT). Your payment cannot be drawn on a foreign account. Pay by money order (US dollars) or credit card instead. If you request your refund to be direct deposited into an account outside of the United States, you will receive a paper check.

Penalties and interest

OTR will charge -

- A penalty of 5% per month if you fail to file a return or pay any tax due on time. It is computed on the unpaid tax for each month or fraction of a month, that the return is not filed or the tax is not paid. It may not exceed an additional amount equal to 25% of the tax due;
- A 20% penalty on the portion of an underpayment of taxes
 if attributable to negligence. Negligence is failure to make a
 reasonable attempt to comply with the law or to exercise
 ordinary and reasonable care in preparing tax returns without the
 intent to defraud. One indication of negligence is failure to
 keep adequate books and records;
- Interest of 10% per year, compounded daily, on a late payment;
- A one-time fee to cover internal collection efforts on any unpaid balance. The collection fee assessed is 10% of the tax balance due after 90 days. Payment received by OTR on accounts subject to a collection fee are applied first to the collection fee, then to penalty, interest and tax owed;
- A civil fraud penalty of 75% of the underpayment which is attributable to fraud (see DC Code §47-4212).

Special circumstances

Office of Tax and Revenue (OTR) rulings

All rulings issued prior to December 31, 2002 were revoked. Taxpayers cannot rely on these rulings unless they were resubmitted to the OTR for review, and if approved, reissued. Direct any ruling questions to OTR. General Counsel at (202) 442-6500.

Special rules on depreciation and business expenses

For federal tax purposes, businesses may deduct additional bonus depreciation and additional IRC §179 expenses. DC does not allow the additional bonus depreciation deduction nor any additional IRC §179 expenses. Do not claim the 30 or 50 percent federal bonus depreciation deduction or the additional IRC §179 expenses on your DC return. DC limits the IRC §179 expense deductions to \$25,000 (\$40,000 for a Qualified High Technology Company (QHTC)).

Net operating loss (NOL) carry backs

For federal tax purposes, businesses are allowed to carry back a NOL.

DC does not allow NOL carry backs. Therefore, you may not claim a NOL carry back for DC tax purposes.

Discharge of indebtedness

The District has decoupled from the section of the American Recovery and Reinvestment Act of 2009 which allows exclusion and deferral from gross income of a discharge of indebtedness. For District tax purposes, a discharge of indebtedness results in income that is includible in gross income.

Amended returns

You must use the D-20 tax form of the year you are amending. If the return is for tax year 2001 or later, fill in the 'Amended Return' oval on Page 1 of the D-20 and complete the 'Tax Year Ending' box. Attach a detailed statement of the adjustment(s) and the amount of any refund received.

If the Internal Revenue Service (IRS) adjusts your federal return or if you file an amended federal return, you must file an amended DC return within 90 days of the IRS notice. If the federal adjustment makes you eligible for a DC tax refund, you must file for the DC refund within 180 days of the adjustment or filing the amended return.

Mail the amended return and any additional attachments to the:

Office of Tax and Revenue

PO Box 96166

Washington, DC 20090-6166

Final return

If you are not required to continue filing a return due to the ending of business operations, shade the 'fill in if final return' oval on the return. We will then cancel your filing requirement. Do not use this oval to indicate the return is the final for the period being reported.

Getting started

To complete the paper Form D-20, in general you will need:

- Copies of your completed 2014 federal forms, as applicable (1120, 1120s, 4797, 4562, etc.)
- A pen with black ink
- A calculator

Not all items will apply. Fill in only those that do apply. If an amount is zero, make no entry, leave the line blank.

All entries on the return and attachments are whole dollars only. Do not enter cents. Round cents to the nearest dollar. *Examples:*

\$10,500.50 rounds to \$10,501 \$10,500.49 rounds to \$10,500

Taxpayer Identification Number (TIN)

You must have a TIN, whether it is a Federal Identification Number (FEIN) or Preparer Tax Identification Number (PTIN).

A FEIN is a valid number issued by the IRS. To apply for a FEIN, get Form SS-4, Application for Employer Identification Number, or get this form online at www.irs.gov/businesses and clicking on 'Employer Identification Number' (EIN) under 'Starting a Business'. You may also get this form by calling 1-800-TAX-FORM (1-800-829-3676).

Corporate tax rate and minimum tax

The tax rate is 9.975 percent on your "Total District taxable income" on Line 36. The minimum tax is \$250 if your DC gross receipts are \$1 million or less. It is \$1,000 if your DC gross receipts are greater than \$1 million, even if you have a loss.

Incomplete forms will delay processing

Complete all items on the D-20 and all applicable schedules including combined schedules, otherwise OTR will send the return back to you for completion and resubmission.

Help us identify your forms and attachments

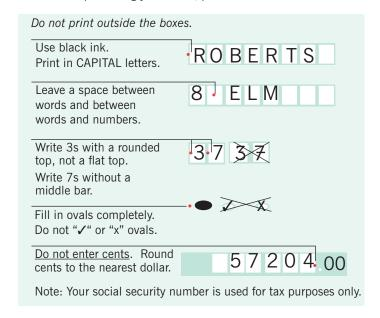
Write your FEIN, tax form number, tax period, business name and address on any statements submitted with the return or filed separately. The FEIN is used for tax administration purposes only.

For members filing under combined reporting, please ensure you place your EIN in the 'Federal Employer I.D. Number' field and the designated agent's FEIN in the 'Designated Agent FEIN' field. Fill in the oval for "Combined Report."

Note: The District will allow submission of the D-20 return using a CD. D-20 filers must print and submit pages 1-6, Schedule UB, Worldwide Combined Reporting Election Form and D-2220 if applicable. All other attachments must be on the CD. The CD should include a copy of the entire return and indicate on the CD the FEIN/EIN, tax year and tax type. Images on the CD should be submitted in PDF format.

Filling out the form

To aid us in processing your return, please follow these rules:



Personal information

Complete the personal information as instructed using CAPITAL letters and black ink. Use one block per letter, including using a space between address fields. Please write clearly; otherwise this can delay processing your return.

Assembling your D-20 return

- Do not staple or otherwise damage the Bar Code located in the upper right hand corner of this form and schedule(s) being attached;
- Do not cross out the tax year on the 2014 return. If you are not filing a 2014 D-20 Corporate Franchise Tax Return, do not use this booklet. Request a booklet for the specific year you are filing by calling our Forms Center at (202) 442-6546, or visit the Customer Service Center at 1101 4th Street, SW, 2nd floor, Washington, DC 20024. You also may visit our website at www.taxpayerservicecenter.com for prior year corporate franchise tax returns.
- Attach any other supporting forms or schedules as applicable:
 - Worldwide Combined Reporting Election Form
 - o Other Combined Reporting Schedules as required

- o Federal Schedule M-3
- Federal UTP
- Any other forms or schedules necessary to process the return.
- Staple check or money order to the D-2030P, Payment Voucher, completing the oval for the D-20.
- Use the appropriate mailing label on the back flap of the return envelope.

Signature and verification

An authorized officer or designated agent of the corporation must sign and date the return. A receiver, trustee, or assignee must sign any return that he/she is required to file for the corporation. Any person who prepared the return for compensation must also sign, date and provide the necessary identification number. If a firm or corporation prepares a return, it should be signed in the name of the entity. The signature requirement does not apply when a taxpayer's regular employee prepares the return. Please review the tax return before you allow a paid preparer to issue a return on your behalf.

Preparer Tax Identification Number (PTIN)

If you are a paid preparer, you are required to have a PTIN issued by the IRS. A PTIN is a number issued and authorized by the IRS to file a return on the taxpayers' behalf.

Explanation of terms

Business income

This is income from transactions and activities occurring in the regular course of the trade or business. It includes income from tangible and intangible property if the acquisition, management and disposition of the property are part of the taxpayer's regular trade or business operations. Income of any type — manufacturing income, compensation for services, sales income, interest, dividends, rents, royalties, gains, operating and non-operating income from any class or from any source — is business income if it is from transactions and activities occurring in the regular course of a trade or business. Whether income is business or non-business depends on the underlying transactions and activities — the elements of a particular trade or business. In general, transactions and activities that depend on or contribute to the operation of your enterprise constitute your trade or business.

Commercial domicile

The principal place from which you direct or manage your trade or business.

Compensation

Wages, salaries, commissions and other forms of remuneration paid or accrued to employees for personal services.

Non-business income

All income except business income.

Transportation company

Any business engaged in transporting persons, goods, or property of others for hire.

Sales

All gross receipts which are not required to be allocated.

Taxable in another state

For purposes of allocating and apportioning income among DC and another jurisdiction, you must be subject in that jurisdiction to:

- a net income tax,
- a franchise tax measured by net income,
- · a franchise tax for the privilege of doing business, or
- a corporate stock tax, or
- that state has the jurisdiction to subject the taxpayer to a net income tax regardless of whether in fact, the state does or does not.

Specific Instructions

Negative amounts

If you enter a negative amount on a line, fill in the oval to the left of the entry where it states: "Fill in if minus", **do not enter a minus sign or parenthesis.**

Allocation and apportionment required

You must complete Schedule F even if your operation is 100% in the District. Any corporation carrying on a trade or business in DC and other jurisdiction(s) must apportion its business income among DC and the other jurisdiction(s).

Apportion DC net income from trade or business activities using the appropriate apportionment factor. See D-20, page 4, Schedule F.

Non-business income

All non-business income must be allocated.

Allocating to DC

Allocate to DC items of non-business income from sources in DC. The following gains and losses from sales or other dispositions are allocated to DC:

- Real property located in DC (other than realty used in the trade or business whether held for sale or otherwise);
- Tangible personal property (other than any tangible personal property used in the trade or business whether held for sale or otherwise) if:
 - The property had a situs in DC at the time of sale; or
 - Your principal place of business is in DC and you are not taxable in the situs state; and
- Intangible personal property (other than intangible personal property of any kind used in the trade or business whether held for sale or otherwise) is allocable to DC if the taxpayer's principal place of business is in DC.

Allocate to DC net rents and royalties from real property located in DC.

Allocate to DC any non-business interest and dividends from sources in DC unless specifically excluded from tax and/or subject to apportionment as business income.

Allocate to DC, non-business rents and royalties from patents, copyrights, trademarks, service marks, secret processes and formulas, franchises and other like property (if not used in the trade or business). These royalties are allocated according to the patent's location or use, or where the copyrighted material is published or used. If DC is the principal place of business of a corporate entity, not subject to tax anywhere else, then the rent or royalty income is allocable to DC.

Income from the sale of tangible personal property to the United States Government by a corporation that has its principal place of business outside DC is income from DC sources if the property is delivered from outside DC for use in DC.

All other non-business income derived from sources in DC is allocable to DC.

Where income is allocable among DC <u>and other jurisdictions</u> allocate all expenses, losses and other deductions incurred in the production of the income in the same way. Losses incurred in the production of non-business income are allowable only if profits from the transaction would be taxable.

Gross Income

NOTE: When OTR requests that a statement be attached, the statement should show the source of the items making up the entry.

D-20, page 1, line-by-line

Line 1 Gross receipts, minus returns and allowances

Enter the total gross receipts from sales and operations, minus returns and allowances.

Line 2 Cost of goods sold and/or operations

Enter the figure from D-20, Schedule A, Line 7. If the production, manufacture, purchase, or sale of merchandise is an incomedetermining factor in the trade or business, you must take inventories of merchandise at the start and end of the tax year. You may value them at cost or market value, whichever is lower; or by another IRS-approved method. You must continue to use the method you choose until you get permission from the Office of Tax and Revenue to change. If the inventories do not agree with the balance sheet figures, attach a statement explaining any differences.

Cost of operations (where inventories are not an income–determining factor): If the amount entered on Line 2 includes an amount associated with the cost of operations, attach a detailed statement showing: (1) salaries and wages; and (2) other costs.

Line 3 Gross profit from sales and/or operations

Enter the result of Line 1 minus Line 2.

Line 4 Dividends

Enter the total of all dividends reported on D-20, page 3, Schedule B. Do not include Subpart F income (as defined in IRC §952); and dividends from wholly-owned subsidiaries.

Include on Line 29(a) all dividends from sources outside DC that are not trade or business income. Dividends received by corporations, financial institutions, or investment firms are business income not subject to allocation. Do not include dividends paid on securities issued by the United States or its instrumentalities, if it is non-business income.

Dividends received from the following corporations with their principal place of business in DC are non-business income:

- Corporations subject to this franchise tax;
- Insurance corporations, including bonding companies and real estate title insurance companies; and
- Banks, if the bank dividends were paid to a bank-holding company.

Line 5 Interest

Enter all the interest which the corporation received or is credited with during the tax year, including interest paid on obligations of a State, Territory of the United States, or any of their political subdivisions, except those of DC.

Exclude any interest income on obligations or securities issued by the United States or its instrumentalities which is included in income for federal tax purposes.

Interest received by a corporation not engaged in a trade or business in DC is not considered income from DC sources if it is from one of the following organizations with a principal place of business in DC:

- Corporations subject to this franchise tax;
- Insurance corporations, including bonding companies and real estate title insurance companies; and
- Banks, if the bank interest was paid to a bank-holding company.

Report this non-business interest income on Line 29(a). When interest income is related to trade or business activity, carried on or engaged in, in DC enter it on Line 5, do not enter it on Line 29(a). Attach a statement providing the detailed description and amount.

Line 6 Gross rental income

Enter from D-20, page 5, Schedule I the gross rental income you received from real or personal property rental. Enter expenses such as repairs, interest, taxes and depreciation on the Schedule I.

Enter rental income related to a trade or business on Line 6, do not enter it on line 29(a).

Note: DC does not allow the additional bonus depreciation allowed under federal law and limits the additional IRC §179 expenses. If you claimed bonus depreciation on your federal return, adjust the depreciation you claim on the D-20 by that amount. Attach a computation showing that your DC claimed depreciation does not include the federal bonus depreciation and that the basis of the depreciated property for DC tax purposes has not been reduced by the additional federal bonus depreciation amount. DC allows a maximum of \$25,000 in IRC §179 expenses (\$40,000 for a QHTC). If you claimed these additional expenses on your federal return, reduce such expenses taken on your D-20 by that additional amount.

Line 7 Gross royalties

Report royalty income and related expenses on the D-20 in the same manner and detail as rental income and rental expenses. Royalties from patents you developed from the licensing of processes or a trade name and sales of know-how are business income.

Line 8(a) Net capital gain

Capital gains or losses are treated by DC in the same manner as they are for federal corporation income tax purposes. (See detailed instructions on federal Schedule D, Form 1120, U.S. Corporation Income Tax Return.) IRC §1231 gains are business income.

Note: Since the additional federal bonus depreciation is not allowed for DC tax purposes, recalculate the capital gain/loss you reported on your federal return without taking into account the additional federal bonus depreciation. Attach a statement showing the adjustment.

Note: Depreciation recapture is considered ordinary income and is to be reported on the D-20.

Line 8(b) Ordinary gain (loss) from Part II, Federal Form 4797 Enter the total ordinary gain (or loss) from federal Form 4797 Sales of Business Property. Attach a copy of your Form 4797 to the D-20.

Line 9 Other Income (loss)

Enter the total income not reported elsewhere on the return; attach a detailed statement. Enter any International Banking Facility income on Lines 9 and 29(a); attach a detailed statement listing the source of this income. Do not enter other income related to a trade or business on Line 29(a); enter it on line 9. Attach a statement.

Line 10 Total gross income

Enter the total of Lines 3 - 9.

Deductions

Line 11 Compensation of officers

Enter the total compensation for all officers shown on D-20, page 3, Schedule C. Include compensation for services rendered in any capacity, other than salaries connected with the production of income from U.S. Treasury securities included on Line 29(b).

Line 12 Salaries and wages

Enter all salaries and wages not deducted elsewhere on the return, except salaries connected with the production of income from U.S. Treasury securities. Also, do not include wages connected with computing the Economic Development Zone incentives credit, QHTC wage credit, and Bone Marrow Credit.

Line 13 Repairs

Enter the cost of incidental repairs, including labor, supplies and other items that do not add to the value of, or appreciably prolong, the property's life. You may charge a capital account for new buildings, machinery, equipment and/or permanent improvements or betterments that increase the value or appreciably prolong the life of the property.

Line 14 Bad debts

Report bad debts in the same manner as you report them for federal tax purposes. Attach a copy of any information you submitted with your federal return.

Line 15 Rent

Enter rent paid or accrued for business property in which you have no equity. If property is leased from an affiliated corporation, or from one of the stockholders, attach a statement giving the lessor's name and address, rent paid and a description of the property.

Line 16 Taxes

Enter taxes reported on D-20, page 3, Schedule D. Note: Taxes reported on your federal Form 1120 must be reported on Schedule D. Do not deduct these taxes:

- Income and excess profit taxes;
- DC franchise tax; and
- Taxes assessed for local benefits of a kind tending to increase the value of the property assessed.

Payments to related parties

(Lines 17 and 22). DC legislation allows the deduction of certain interest and intangible expenses, including royalty expenses paid directly or indirectly to related parties if:

- the principal purpose of the payment was not the avoidance of tax;
- the payments were made at arm's length; and

 the related party paid income tax equal to or greater than 4.5 percent of the amount of interest or intangible expense in another jurisdiction.

You are allowed ordinary and necessary deductions if the income they are related to is subject to the DC corporation franchise tax and subject to IRC limitations either directly or through the inclusion of this income in the determination of the DC apportionment factor.

Line 17(a) Interest

Enter interest paid or accrued on business debt. If any interest income is not taxable, then the related interest expense is not deductible.

Line 17(b) Minus nondeductible payments to related entities

Subtract the nondeductible payments made to related parties. Refer to **Payments to Related Parties** instructions.

Line 18 Contributions and/or gifts

Enter contributions and/or gifts made in the tax year if no portion benefits any private stockholder or individual. The total amount claimed cannot be more than 15% of net income (Line 26) computed without regard to any deduction for contributions. Attach a statement with detailed information about contributions and gifts. Contribution and gift carry-overs are not allowed.

Note: a charitable expense incurred by a member of a combined group shall, to the extent allowable as a deduction pursuant to section 170 of the Internal Revenue Code of 1986, be subtracted first from the business income of the combined group, subject to the income limitations of that section applied to the entire business income of the group, and any remaining amount shall then be treated as a nonbusiness expense allocable to the member that incurred the expense, subject to the income limitations of that section applied to the nonbusiness income of that specific member.

Line 19 Amortization

Enter the amortization amount from your federal Form 4562 (or 4562FY), Depreciation and Amortization and attach a copy.

Line 20 Depreciation

Enter the depreciation amount from your federal Form 4562 subject to limits described herein on page 6 and in the note below.* The depreciation allowance does not apply to inventories, stock-intrade, or land. Use the same depreciation method on your DC return as that used on your federal return. Attach a copy of your Form 4562.

*Note: If you claimed the additional federal bonus depreciation amount and/or the additional IRC §179 expenses above \$25,000 on your federal return, do not claim them on your D-20. In addition, do not reduce the basis of the depreciable property for DC tax purposes by the additional write off and/or federal bonus depreciation. Attach a statement showing your write off and/or of the depreciation amount.

A QHTC may deduct the lesser of \$40,000 or the actual cost of personal property, as described in IRC §179(d)(1).

Line 21 Depletion

Enter the depletion amount shown on your federal form. Attach an explanation of how you determined the depletion allowance.

Line 22(a) Royalty payments

Royalty payments are deductible only if paid to unrelated entities. See DC Code 47-1803.03(d)(7)(D)(v) for the definition of <u>related entity</u>. See DC Code 47-1803.03(d)(7)(B) for the <u>limited exceptions</u> to the general disallowance of such payments.

Line 22(b) Minus nondeductible payments to related entities

If you are the recipient of a related entity's royalty payments and you are filing a return and paying tax on these payments in the District, see the instructions for Line 24 to determine whether you can deduct any of the payment amount from your income.

D-20 page 2, line-by-line

Line 23 Pension, profit-sharing plans

Enter the contributions made to employees' pension, profit-sharing, stock bonus and annuity plans. These are deductible to the same extent as they are on your federal return.

Line 24 Other deductions

Enter advertising and other allowable deductions connected with the business of income production, subject to the DC corporation franchise tax. Enter deductions connected directly and indirectly with non-business income production, as well as International Banking Facility deductions, on Line 29(b). If you are the recipient of royalty, interest or other intangible payments from a related entity that has not deducted the payment amounts on their return and you are filing a return and paying tax on these payments in the District, enter expenses related to this income on Line 24.

Note: Relocation costs incurred by a QHTC are not deductible if the QHTC credits for relocation are taken.

Line 25 Total deductions

Enter the total of Lines 11-24.

Line 26 Net income

Subtract Line 25 from Line 10; enter the amount on Line 26.

Line 27 Net operating loss deduction (before year 2000)

Enter any DC net operating loss carried <u>forward</u> from a year before 2000. (DC does not allow net operating loss (NOL) carrybacks.) A form for claiming the NOL, D-20 NOL, is provided in this booklet. Complete NOL deduction form and attach with the return.

Line 28 Net income after net operating loss deduction

Subtract Line 27 from Line 26 and enter the result on Line 28. Also enter the amount on Line 35, if it is entirely from a DC trade or business.

Line 29(a) Non-business income

Enter non-business income on Line 29(a).

Line 29(b) Expense related to non-business income

Enter expenses related to non-business income. Include expenses related to the purchase or production of income from U.S. Treasury securities. Attach a detailed explanation of income and expense allocation.

Lines 30-34

Follow the instructions as stated on the form.

Line 35 Apportioned NOL deduction (for year 2000 and later) Enter any DC apportioned net operating loss carry-forward occurring in the year 2000 or later. A form, D-20 NOL, for claiming the NOL

is provided in this booklet. Complete the NOL deduction form and submit with this return.

Line 36 Total District taxable income

Enter the result of subtracting Line 35 from Line 34.

Line 37 Tax

Calculate the tax by multiplying any positive amount on Line 36 (Total District taxable income) by .09975. Enter the result on Line 37.

Line 38 Minus nonrefundable credits

Subtract the nonrefundable credits entered from Schedule UB, Line 8. Employers who hire at least 10 DC residents after January 1, 2010, and continue to employ such DC employees for at least one year for any business project that encourages, promotes and stimulates economic development in key economic sectors, may qualify for an annual job growth tax credit. See instructions for Schedule UB Business Credits on page 13.

Line 39 Total DC gross receipts

From Line 4 of (MTLGR) worksheet.

Line 40 Net tax

Line 37 minus Line 38. Enter the result on Line 40, except:

- 1. If Line 39 is less than or equal to \$1M and Line 40 is less than \$250, enter \$250
- 2. If Line 39 is greater than \$1M and Line 40 is less than \$1,000, enter \$1.000

Line 41 Payments and refundable credits

Enter on Line 41(b) the total amount of estimated franchise tax payments made in 2014, including any credit carry forward brought forward from a prior year. Attach an explanation of detailed payments to the return.

Note: The credits cannot be shared among combined group members.

Lines 42-45

Follow the instructions on the form.

Line 46 Amount to be refunded

Subtract Line 45 amount from Line 44 amount and enter the result on Line 46.

Line 47 Underestimated penalty

If you are filing form D-2220, Underpayment of Estimated Franchise Tax By Businesses, with your D-20 return, include the penalty and any interest on the penalty in the amount you owe, enter the amount on Line 43, and pay the total amount with the return. Fill in the oval on Line 47 and attach the D-2220 to the return.

If attaching form D-2220, Underpayment of Estimated Franchise Tax By Business, fill in the oval and enter the amount due for underpayment of estimated franchise tax.

Other Form D-20 schedules

Schedule E – Reconciliation of the net income reported on Federal and DC Returns

Complete this schedule to explain any differences between the net income reported on your federal return and that reported on your D-20.

Schedule F - DC apportionment Factor

Corporations engaging in a trade or business both in and outside DC must use the property, payroll and sales factor formula to apportion their business income. Corporations domiciled in DC and not subject to tax elsewhere must report 100% of their net business income as DC income and allocate 100% of their non-business income to DC. Corporations carrying on a trade or business in DC and in other jurisdictions must apportion trade or business income to DC. Multiply the total income by a fraction. The numerator is the property factor plus the payroll factor plus the double weighted sales factor. The denominator is four, reduced by the number of factors without a denominator.

Financial institutions must use a two-factor formula, determined by multiplying the financial institution's base (net income for the tax year) by an apportionment fraction. The numerator is the sum of the payroll factor plus the gross income factor; the denominator is 2.

Property factor

- The property factor is a fraction; the numerator is the average value of real and tangible personal property you owned or rented and used in DC during the tax year to produce business income. The denominator is the average value of real and tangible personal property you owned or rented everywhere and used during the tax year to produce business income. Do not include in the numerator or the denominator any property or portion of property, not used to produce business income.
- Transportation companies, in addition to that stated above, have a numerator which also includes the portion of the average value of their vehicles, rolling stock, aircraft, watercraft and other equipment used during the taxable period to transport persons and property both in and outside DC. This portion is determined by comparing the total miles per unit of their equipment traveled in DC with the total mileage traveled everywhere by each class of its property.
- Railroad companies the classes of property are those you must report for DC personal property tax purposes (DC Code §47-1512).

For property used in any activities where the income from which is allocable or apportionable, you may use any method that properly reflects the portion of the average value used to arrive at the property factor. This is subject to the approval of OTR.

Property you own is valued at its original cost to you plus the cost of any additions and improvements you made. If you cannot determine your original cost or if the cost is zero, value the property at its market value when you acquired it.

Property rented to you is valued at eight times the net annual rental rate. This is the annual rental paid by you minus any annual rental received from sub-rentals, if the rental and sub-rental rates are reasonable. Net annual rental also includes the amounts paid or accrued for property use or rental of facilities of another. This applies whether paid as rent, as reasonable compensation for use or under any other designation, pursuant to statutory enactment, lease, or rental agreement of any kind, contract, or otherwise. Payments for leased property capitalized as rent for federal tax purposes are includible in this factor only to the extent of their capitalized value for federal tax purposes. If OTR determines that any net annual rental rate or sub-rental rate is unreasonable, or if a nominal or zero rate is charged, OTR may determine and apply a rate that reasonably reflects the property's rental value.

To determine the property's average value, average its value at the start and at the end of the tax period. You may use monthly or quarterly values during the tax period, if necessary, to properly reflect the average value of the property (subject to OTR approval).

Payroll factor

- The payroll factor is a fraction: the numerator is the total compensation you paid to or accrued for persons performing services in DC during the tax year. The denominator is the total compensation you paid or accrued everywhere during the tax year. The value of compensation paid or accrued other than in cash is its fair market value on the date of payment or accrual. Do not include in either the numerator or denominator any compensation paid or accrued to employees for personal services rendered in the production of non-business income. Also, do not include payments to independent contractors.
- Transportation companies the numerator of the payroll factor also includes the total compensation paid or accrued to employees employed on vehicles, rolling stock, aircraft, watercraft and other equipment you used during the taxable period to transport persons and property between DC and other jurisdictions. To determine this amount, apply the percentage computed (as described in the property factor) to the total compensation.

If compensation is paid or accrued for services the income from which can be allocated or apportioned, you may use any method that properly reflects the portion of the average value of the compensation used to arrive at the payroll factor. The method used is subject to OTR approval.

Compensation is paid or accrued in DC if:

- The individual's services are performed entirely in DC; or
- The individual's services are performed in DC and other jurisdictions, but the services performed outside DC are incidental to the individual's services in DC; or
- Some of the individual's services are performed in DC and:

 (1) the base of operations is in DC or if there is no base of operations in DC, the place from which services are directed or controlled is in DC; or
 - (2) the base of operations or place from which services are directed or controlled is not in DC, or in any state where some part of the services are performed, but the individual's residence is in DC.
- Financial institutions the payroll factor is a fraction: the numerator is the total the financial institution paid or accrued in DC as compensation. The denominator is the total compensation the financial institution paid or accrued everywhere during the tax year. Compensation is paid in DC if it is paid to an employee located or having a regular presence in DC. Any compensation paid to an employee located in a state where the financial institution is not taxable is treated as paid in DC, if the institution's principal office is in DC.

Sales factor

 The sales factor, except for transportation companies, is a fraction: the numerator is the taxpayer's total sales in DC during the tax year. The denominator is the taxpayer's total sales everywhere during the tax year (using UDITPA rules).

- Transportation companies the sales factor is a fraction: the numerator is the total revenue units the company first received as originating or connecting traffic at a point in DC. Add to this the total of revenue units the company discharged or unloaded at a point in DC, upon termination of the transportation movement or upon transfer to a connecting carrier. The denominator is twice the total revenue units originated everywhere during the tax year. One ton of freight equals one revenue unit; ten passengers equal one revenue unit. If the company's revenue is predominantly from transporting passengers, you may use the number of passengers loaded and discharged, in place of the originating and terminating tonnage.
- Tangible personal property sales, including sales to the U.S. Government, are considered as taking place in DC, regardless of where title is transferred, F.O.B. point, or other sales conditions, if the property:
 - Is delivered or shipped to a purchaser in DC; or
 - Has an ultimate destination in DC, after all transportation (including that of the purchaser's) is complete; or
 - Is delivered or shipped from an office, store, factory, warehouse or other storage place in DC to a purchaser in a jurisdiction outside DC — and you are not taxable in that jurisdiction.

Except for transportation companies, non-tangible personal property sales are considered to take place in DC if the income-producing activity or service is performed:

- In DC; or
- The proportion of the income-producing activity or service performed in DC is greater than that performed in any other jurisdiction, based on performance cost.
- Financial institutions the sales factor is a fraction: the numerator is the financial institution's gross income in DC during the tax year. The denominator is the financial institution's total gross income during the tax year.
 - A financial institution whose commercial domicile is in DC and which is subject to tax in another jurisdiction, includes in the numerator of the DC income factor, any income which the other jurisdiction does not require to be included in the numerator of its income factor.
 - If the predominant part of the secured property is or will be located in DC, treat all interest, loan placement fees, discount, net gain and other forms of gross income from each loan, secured primarily by real estate, as located in DC.
 - If the loan originated in DC, treat all interest, loan placement fees, discount and net gain from unsecured loans and loans secured primarily by tangible or intangible personal property, or any resulting interest, as located in DC.
 - For any financial institution whose commercial domicile is in DC, treat income from securities, investments, money market instruments, or any other source not required to be apportioned to outside DC, as located in DC. This income includes, but is not limited to, interest, dividends and net gains.

- Treat all fees, commissions, service charges and other forms
 of gross income from sales of depository or financial services
 as located in DC if the service is performed in DC. Include
 sales or services performed in two or more tax jurisdictions
 in the numerator of the jurisdiction where the most incomeproducing activity is performed, based on performance cost.
 - If the property is located in DC, treat gross income from leases of tangible property as located in DC.
 - If the financial institution's principal office is located in DC, then treat all income (previously described) that is located in a jurisdiction where the financial institution is not subject to tax as being located in DC.

General

If your use of the income allocation and apportionment rules results in a tax that does not fairly represent your tax liability on income from your trade or business or from non-business sources in DC, you may petition for, or OTR may require, if reasonable:

- a separate accounting, unless the entity is conducting a unitary business;
- · exclusion of one or more factors;
- inclusion of one or more factors that reflect the extent of your trade or business in DC; or
- use of any other method to effect a fair allocation and apportionment of income.

Schedule G - Balance sheets (page 4 of Form D-20)

Submit balance sheets for the start and end of the tax year. Conform them to the corporation's books and records and your federal return. Attach an explanation of any variation.

Schedule H-1 Reconciliation of income (Loss) per Books with income (Loss) per Return and H-2 Analysis of Unappropriated Retained Earnings per Books (page 5 of Form D-20)

Generally, these schedules must conform to the corresponding schedules on the federal form filed for the corporation.

NOTE: If you filed a federal Schedule M-3, Net Income (Loss) Reconciliation for Corporations with Total Assets of \$10 Million or More, with your Form 1120, attach a copy of it to your D-20.

Remember, attach all requested statements to your D-20 return.

Supplemental Information (page 6 of Form D-20) Provide all the information requested in this schedule.

Worldwide Combined Reporting Election Form

If the Worldwide Combined Reporting Election Form is completed and submitted, ensure the "Fill in if Worldwide" oval is shaded on D-20, page 1. Submit this form with the initial year of election.

Schedule UB, Business Credits

Use this schedule to claim: the Economic Development Zone Incentives Credit (see instructions); QHTC credit (see instructions); the Organ and Bone Marrow donor credit (see below); the Job Growth Incentive Act credit (see below); the Alternative Fuel Infrastructure Installation Credit; and the Alternative Fuel Vehicle Conversion Credit (see below).

The Organ and Bone Marrow Donor Act of 2006 provides a credit to an employer who allows an employee up to 30 days paid leave to donate an organ and up to 7 days paid leave to donate bone marrow. This is a non-refundable credit equal to 25% of the regular salary paid to the donor-employee during the leave period. This credit may not be used to reduce the required \$250 or \$1,000 minimum tax payment. An employer claiming this credit may not also deduct the salary paid the employee for the same leave period. This credit is not available if the employee is eligible for leave under the Family and Medical Leave Act of 1993.

The 2011 Budget Support Act of 2010 authorized funds for the Job Growth Incentive Act tax credits. The credit must be approved by the Mayor in advance of starting the project. The process for applying for the credit is found in DC Official Code §47-1807.54. The approval will provide the amount of the allowable credit and the periods for which the credit can be claimed if the employer continues to qualify. The allowable approved amount of the credit can be claimed on Schedule UB, Business Credits, Line 4 for D-20 filers or Line 14 for D-30 filers.

In order to apply for the credit, the employer must be planning a project that:

- Will bring a net job growth to DC of at least 10 new jobs with an average yearly wage of at least 120% of the average yearly wage of DC residents;
- Will increase income tax and payroll revenue for DC;
- Will result in a retention of any new positions for at least one year; and
- Would not have occurred but for the job growth tax credit.

Beginning in 2014,through the taxable year ending December 31, 2026, there are 2 non-refundable credits allowed against DC Corporate Franchise Tax for: (1) alternative fuel infrastructure installation; and, (2) alternative fuel vehicle conversion. (See DC Code §47-1807.10 and §47-1807.11)

The alternative fuel infrastructure credit is a credit in the amount of 50% of the equipment and labor costs attributable to the purchase and installation of alternative fuel storage and dispensing or charging equipment on a qualified alternative fuel vehicle refueling property. The equipment and labor costs for which this tax credit may be claimed may not include costs associated with the purchase of land, access to land, the purchase of an existing qualified alternative fuel vehicle refueling property, or construction or purchase of any structure.

If the amount of the tax credit exceeds the tax otherwise due, the amount of the credit not used may be carried forward for up to 2 tax years. If the alternative fuel storage and dispensing equipment or charging equipment on a qualified alternative fuel vehicle refueling property is no longer used to dispense or sell alternative fuel to the public, any unused tax credit is forfeited and the taxpayer may not claim a tax credit for the portion of the tax year after the date on which the alternative fuel storage and dispensing equipment was no longer used to dispense or sell alternative fuel to the public.

The alternative fuel vehicle conversion credit is a credit in the amount of 50% of the equipment and labor costs attributable to the cost of converting a motor vehicle licensed in the District that operates on petroleum diesel or petroleum derived gasoline to a motor vehicle that operates on an alternative fuel. This credit is limited to \$19,000 per vehicle.

The term "Alternative fuel" means a fuel used to power a motor vehicle that consists of one or more of the following:

- a. At least 85% ethanol;
- b. Natural gas;
- c. Compressed natural gas;
- d. Liquefied natural gas;
- e. Liquefied petroleum gas;
- f. Biodiesel, excluding kerosene:
- g. Electricity provided by a vehicle-charging station; or
- h. Hydrogen.

The term "Qualified alternative fuel vehicle refueling property" means a property in the District that contains equipment available for use by the public for storing and dispensing alternative fuel, including charging electrically.

If you are claiming one of these credits complete the Commercial Form, Alternative Fuel Vehicle Conversion and Infrastructure Credits, available online at www.taxpayerservicecenter.com by clicking on 'Forms', '2014 Business Tax Forms and Publications'. Attach it to the D-20, Schedule UB.

Economic Development Zone Incentives Credit

Supporting Documentation Required If you are claiming an Economic Development Zone Incentives (EDZI) credit against your DC franchise tax liability, you MUST attach to your return:

- A copy of the DC Council resolution approving the qualification for any credits claimed;
- 2. A certification of eligible employees issued by the DC Department of Employment Services; and
- 3. A completed EDZI Credit Worksheet.

If you do not have items 1 and 2, you do not qualify for this credit.

The EDZI Amendment Act allows a qualified business, under certain circumstances, to take various credits against its franchise tax liability. (The maximum annual credit is \$7500.) A qualified business is one that is approved as qualified under Section 5 of EDZI by the DC Office of Economic Development. You MUST complete the worksheet below and include it with the other attachments to your return. The following credits are allowed under EDZI to qualified businesses:

- A credit against the franchise tax in an amount equal to 50 percent of the wages of all certified employees who meet the requirements of Section 10(b) of EDZI;
- A credit against the franchise tax in an amount equal to 50 percent of the insurance premiums attributable to all employees for whom it obtains employer liability insurance under the District of Columbia Workers Compensation Act of 1979; and
- 3. A rent credit for lessors against the franchise tax. The credit allowed is the difference between the rental market value of the space leased to a licensed non-profit child care center and the actual rent stated in the lease agreement as indicated in the DC Council resolution approving the qualification of the business. A non-profit child care center is a child development center as defined in Section 10 of EDZI.

A credit carry forward for five years is available for any EDZI credit not used in a previous year. The maximum amount that may be claimed in any year is \$7500, including any carry forward.

Economic Development Zone	wable is \$7,500)			
Column 1 - Credit Category	umn 3	Column 4		
A. Certified employees wages	Total Wages \$	50% of Wages	Col. 2 x .50 =	\$
B. Certified (eligible employees) workers compensation liability insurance premiums	Total Premiums \$	50% of Premiums	Col. 2 x .50 =	\$
C. Child care center rent (lessor)	Rental market value Minus rent shown on lease agreement Total child care center credit	\$		
	Total of Column 4 (if more than \$7,500	\$		
	Add any EDZI credit carry forward from	\$		
	Total EDZI credit (enter on Line 1, Sche	edule UB - maximui	m \$7500)	\$

Key Website Resources

DC Official Code

http://www.lexisnexis.com/hottopics/dccode/

DC Regulations

http://www.dcregs.dc.gov/

US Department of State Tax Exemption Cards

www.state.gov/ofm/tax/

DC Tax Forms/Publications

http://otr.cfo.dc.gov/page/tax-forms-and-publications

Mailing Address for Returns

http://otr.cfo.dc.gov/node/392882

Electronic Funds Transfer (EFT) Guide

http://otr.cfo.dc.gov/publication/electronic-funds-transfer-payment-guide-eft

NACHA Guidelines

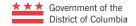
http://www.nacha.org/

Social Security Administration

http://ssa.gov/

Internal Revenue Service

http://www.irs.gov



2014 D-20

D-20 Corporation Franchise Tax Return



Important: Print in CAPITAL letters using black ink.

	- 1					1 4 (, , , , , ,	0 1 1 0 0 0	U .
	Fede	eral Employer I.D. Number	Number of busin	ness location	S		OFI	FICIAL USE ONLY Vendo	r ID# 0000
		In DC:		Outside DC:					
	Nam	e of corporation	Tax perio	d ending (MM	YY) Fill in if Ame	nded Return			
					Fill in if Fina	l Return			
	Busin	ess mailing address #1			Fill in if Certi	ified QHTC			
					Fill in if Com *You must fill in the Design	bined Report* nated Agent info below			
	Busii	ness mailing address #2						Fill in if Worl	ldwide**
	City					State	Zip Code +	**Worldwide form must be	filed with this return
							2.6 6666		
	Desig	gnated Agent Name					Designated	Agent FEIN	
	• RE/	AD INSTRUCTIONS BEFORE PREPARING RETURN •	(To allocate Non-Bu	ısiness Items,	see instructions)	If	amount is zero.	Enter dollar amounts only. leave line blank; if minus, enter ar	mount and fill in oval.
	1	Gross receipts, minus returns and allowand	ces.			1 \$.00
	2	Cost of goods sold (from D-20 Schedule A) Attach statement.) and/or opera	ations.		2 \$			00
OME	3	Gross profit from sales and/or operations. Line 1 minus Line 2.	3 \$			00			
GROSS INCOME	4	Dividends from Form D-20, Schedule B.				4 \$.00
	5	Interest. Attach statement.	5 \$			00			
	6	Gross rental income from D-20, Schedule I, Co	6 \$			00			
	7	Gross royalties. Attach statement.	7 \$			00			
	8(a)	Net capital gain. Attach copy of federal Form 1	8(a)\$			00			
	(b)	Ordinary gain (loss) from Part II, fed. Form 479	97, attach copy	Fill in if	minus:	8(b)\$			00
	9	Other income (loss). Attach statement.		Fill in if	minus:	9 \$			00
	10	Total gross income. Add Lines 3–9.		Fill in if	minus:	10 \$			00
	11	Compensation of officers from Form D-20, S	Schedule C.			11 \$.00
	12	Salaries and wages.	12 \$			00			
	13	Repairs.				13 \$.00
	14	Bad debts.				14 \$			00
	15	Rent				15 \$			00
DEDUCTIONS	16	Taxes from Form D-20, Schedule D.				16 \$			00
CŢ	17(a) Interest payments	\$		00				
EDU	(1	o) Minus nondeductible payments to related ent	tities \$.00 =	17c\$.00
	18	Contributions and/or gifts. Attach statement	t.			18 \$			00
	19	Amortization. Attach a copy of your federal Fo	orm 4562.			19 \$			00
	20	Depreciation. Attach a copy of your federal For any additional federal sec. 179 expenses or bo			9	20 \$			00
	21	Depletion. Attach statement.				21 \$.00
	22(a) Enter royalty payments made	\$		00				
	()	Minus nondeductible payments to related ent	tities \$		00 =	22c\$			00

D-,	20 F	ORM, PAGE 2						
Тах	payer	Name:						
		Imployer I.D. Number:			1 4 0 2 0	0 1 2 0 0 0	0	
SNC	23 24 25					TER DOLLAR AMOUNTS ONLY	00	
CTIC	23	Pension, profit-sharing plans.	Fill in if minus:		23 \$.00	
Ŋ	24	Other deductions. Attach statement.			24 \$.00	
ä	25	Total deductions. Add Lines 11–24.			25 \$.00	
	26	Net income. Line 10 minus Line 25.	Fill in if minus:		26 \$.00	
	27	Net operating loss deduction. (For years before 2000.)			27 \$.00	
	28	Net income after net operating loss deduction. Line 26 minus Line 27.	Fill in if minus:		28 \$.00	
	29	(a) Non-business income/state adjustment. Attach statement			29a\$.00	
		(b) Expense related to non-business income. Attach statem	nent.		29b\$.00	
旦		(c) 29(a) minus 29(b).	Fill in if minus:		29c\$.00	
NCON	30	Net income subject to apportionment. Line 28 minus Line 29(c).	Fill in if minus:		30 \$.00	
Щ	31	DC apportionment factor from Form D-20, Schedule F, col. 3, L	Line 6.		31			
TAXABL	30 31 32	Net income from trade or business apportioned to DC. Line 30 amount multiplied by Line 31 factor	Fill in if minus:		32 \$.00	
	33	Other income/deductions attributable to DC. <i>Attach statement.</i>	Fill in if minus:		33 \$.00	
	34	Total taxable income before apportioned NOL deduction. Line 32 plus or minus Line 33.	Fill in if minus:		34 \$.00	
	35	Apportioned NOL deduction. (Losses occurring in year 2000 a	and later.)		35 \$.00	
	36	Total DC taxable income. Line 34 minus Line 35.	Fill in if minus:		36 \$		00	
	37	Tax 9.975% of Line 36			37 \$.00	
	38	Minus nonrefundable credits from Schedule UB, Line 8	3		38 \$.00	
ഗ	39	Total DC gross receipts from Line '4' MTLGR Worksheet				.00		
CREDI-	40	Net tax. Line 37 minus Line 38. The minimum tax is \$250 if D are \$1M or less or \$1,000 if DC gross receipts are greater than			40 \$.00	
S AND C	41	Payments and refundable credits: (a) Tax paid, if any, with request for an extension of time paid with original return if this is an amended return.			41a \$.00	
E		(b) 2014 estimated franchise tax payments.			41b\$.00	
\mathbb{Z}		(c) Refundable credits from Schedule UB, Line 11.			41c\$.00	
Y.	42	Add lines 41(a), 41(b) and 41(c).			42 \$.00	
Ž	43	Tax due. If Line 40 amount is larger, subtract Line 42 from Line 40 Will this payment come from an account outside the U.S.? Yes	· ·					
	44	Overpayment. If Line 42 amount is larger, subtract Line 40 from	Line 42.		44 \$		00	
	45	Amount you want to apply to your 2015 estimated fram		45 \$.00		
	46	Amount to be refunded. Line 44 minus Line 45. Will this refund go to an account outside of the U.S.? Yes	No See instruct	ions.	46 \$		00	
	47	Underestimated penalty (Fill in oval if D-2220 attached)				.00		
	LEASE SIGN HERE	Under penalties of law, I declare that I have examined this return and, to the bes	t of my knowledge, it	is correc	t. Declaration of paid prepare	r is based on the information avail	able to the prepare	
		Officer's signature Title		D	ate	Telephone number of perso	n to contact	
	PAID							
	EPAREI	Preparer's signature (if other than taxpayer) Date		Firm	name	Firm address		

Preparer's PTIN

If you want to allow the preparer to discuss this return with the Office of Tax and Revenue fill in the oval.

Round cents to the nearest dollar. If an amount is zero, make no entry.

Nound cents to the hearest donal. If all amount		·		·					
Schedule A - Cost of Goods Sold (See specific instru	ctions f	or Line 2.)		Sche	dule B - Dividend				
Inventory at beginning of year	. \$				NAME AND ADDR	ESS OF DECLARING C	ORPORATION	A	AMOUNT
Merchandise bought for manufacture or sale								\$	
Salaries and wages Other costs per books (attach statement)				\vdash					
(Additional federal bonus depreciation is not allowable.)									
5. Total	\$			 					
6. Minus: Inventory at end of tax year				_					
7. Cost of goods sold (Enter here and on D-20 Line 2.)	\$								
Method of inventory valuation:									
				Total	Dividends			\$	
				Minu	us deduction for Su	bpart F Income.			
					us deduction for div lly-owned subsidary		rom		
				тот	AL (Enter here and	on D-20, Line 4.)	\$	
Schedule C - Compensation of officers (See spec	eific in:	struction	s for Lir		·	,		<u> </u>	
				ol. 3		Corporation	Col. 6	Т	Col. 7
Col. 1 Name and Address of Officer		ol. 2 ial Title	Percent	t of Time		Owned Col.5	Amount		Expense
			Devote Busin		Col. 4 Common	Preferred	of Compensation		Account Allowances
				%	%	%	\$	\$	
				, •		, ,	ľ	ľ	
								\top	
				%	%	%			
			_					+	
				0/	0/	0/			
				%	%	%			
					1			十	
				%	%	%			
								+	
TOTAL COMPENSATION OF OFFICERS (Enter here a		· ·	ne 11.)			\$	丄	
Schedule D - Taxes (See specific instructions for	r Line	_							
EXPLANATION		\$ AM	OUNT	-		EXPLANATION		A \$	AMOUNT
		Φ		-				1	
								\top	
					TOTAL (Enter here	and on D-20, Lin	e 16.)	\$	
Schedule E - Reconciliation of the net income r 1. Taxable income before net operating loss deduction and sp		ed on F	ederal	and D	C returns				
deductions (page 1 of your Federal corporate return).	cciai	\$		7.	Total DC taxable in	ncome reported (fr	om D-20, Line 36). \$	
UNALLOWABLE DEDUCTIONS AND ADDITIONAL INCOME									
2. Income taxes (see specific instructions for line 16).				NO	ON-TAXABLE INCO	ME AND ADDITIO	NAL DEDUCTION	S	
3. DC income taxes and franchise taxes imposed by DC Revenue Act of 1947, as amended.				8. Net income apportioned or allocated to outside DC.					
Interest on obligations of states, territories of the U.S. or any Political Subdivision thereof.				1.	Other non-taxable including NOL (ite		ional deductions		
5. Other unallowable deductions and additional income (item	,				(a)				
include additional federal bonus depreciation and additional IRC § 179 expenses).	al								
(a)				\dashv	(b)			\vdash	
(b)				-				\vdash	
6. TOTAL of Lines 1–5.		\$		10	D. TOTAL of Lines 7	/, 8 and 9.		\$	



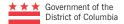
Schedule F - DC apportionment factor (See instructions.)									
Round cents to the nearest dollar. If an amount is zero, leave the line blank. Carry all factors to six decimal places									
PROPERTY FACTOR: Average value of real estate and tangible		Column 1 TOTAL			Column 2 in DC		Column 3 Factor (Column 2 divided by Column 1)		
personal property owned or rented to and used by the corpora- tion. (Financial institutions do not need to complete this item.)	\$		00 9	\$		00			
PAYROLL FACTOR: Total compensation paid or accrued by the corporation.	\$		00	\$.00			
SALES FACTOR: All gross receipts of the corporation other than gross receipts from non-business income.	\$		00	\$.00			
4. SALES FACTOR: Enter factor from Column 3, Line 3	\$		00	\$.00			
5. SUM OF FACTORS: (Lines 1 through 4.)	\$		00	\$.00			
 DC APPORTIONMENT FACTOR: Line 5, Col 3 divided by 4 Col. 3 by the actual number of factors in Col. 1. Enter on D-20, Li 									

Schedule 1 - Combined Report Tax Due								
Tax Due	Tax Due	Tax Due	Tax Due					
Intercompany Eliminations	Total Before Eliminations	Designated Agent	Member 1					
Tax Due	Tax Due	Tax Due						
Member 3	Member 4	Member 5						
	Tax Due Intercompany Eliminations	Tax Due Intercompany Eliminations Total Before Eliminations Tax Due Total Due Tax Due Tax Due	Tax Due Intercompany Eliminations Total Before Eliminations Tax Due Designated Agent Tax Due Tax Due Tax Due Tax Due Tax Due					

edule G - Balance Sheets	Beginning of	Taxable Year	End of Ta	xable Year
	(A) Amount	(B) Total	(A) Amount	(B) Total
1. Cash				
2. Trade notes and accounts receivable				
(a) MINUS: Allowance for bad debts				
3. Inventories				
4. Gov't obligations: (a) U.S. and its instrumentalities				
(b) States, subdivisions thereof, etc				
5. Other current assets (attach statement)				
6. Loans to stockholders				
7. Mortgage and real estate loans				
8. Other investments (attach statement)				
9. Buildings and other fixed depreciable assets				
(a) MINUS: Accumulated depreciation		-		
10. Depletable assets				
(a) MINUS: Accumulated depletion				
11. Land (net of any amortization)				
12. Intangible assets (amortizable only)				
(a) MINUS: Accumulated amortization		-		
13. Other assets (attach statement)				
14. TOTAL ASSETS				
15. Accounts payable				
16. Mortgages, notes, bonds payable in less than 1 year.				
17. Other current liabilities (attach statement)				
18. Loans from stockholders				
19. Mortgages, notes, bonds payable in 1 year or more				
20. Other liabilities (attach statement)				
21. Capital stock: (a) Preferred stock				
(b) Common stock		†		
22. Paid-in or capital surplus (attach statement)				
23. Retained earnings - Appropriated (attach statement)				
24. Retained earnings - Unappropriated				
25. MINUS: Cost of treasury stock		()		(
26. TOTAL LIABILITIES AND CAPITAL		,		•

1. Net income per books
3. Excess of capital losses over capital gains 4. Taxable income not recorded on books this year (itemize) . 5. Expenses recorded on books this year and not deducted on this return (itemize). (a) Depreciation \$. (b) Depletion \$. (c) Depletion \$. 5. TOTAL of Lines 1 through 5 \$. Schedule H-2 - Analysis of Unappropriated Retained Earnings per Books 1. Balance at beginning of year \$. 2. Net income per books
5. Expenses recorded on books this year and not deducted on this return (itemize). (a) Depreciation \$ (b) Depletion \$ (b) Depletion \$ (b) Depletion \$ (b) TOTAL of Lines 7 and 8 \$ 10. Taxable Income (federal Form 1120, page 1, line 28 should equal Line 6 minus Line 9 of this Schedule.) \$
1. Balance at beginning of year
2. Net income per books
6. Other decreases (itemize). 7. TOTAL of Lines 5 and 6
4. TOTAL of Lines 1, 2 and 3. \$ 8. Balance at end of year (Line 4 minus Line 7) \$ Schedule I – Income from Rent Col. 2 Kind of Property Property Amount of Rent Col. 3 Gross Amount of Rent Federal Form 4562) \$ \$ \$ \$ \$ 2. \$ \$
Schedule I – Income from Rent Col. 2 Kind of Property Col. 3 Gross Amount of Rent Col. 3 Gross Amount of Rent Col. 4 Depreciation* or Amortization (Per Federal Form 4562) (Explain in Sch. I-1) \$ \$ \$ \$ \$
Col. 1 Address of Property Col. 2 Kind of Property Col. 3 Gross Amount of Rent Col. 3 Gross Federal Form 4562) S S Col. 4 Depreciation* or Amortization (Per Federal Form 4562) (Explain in Sch. I-1) S S S S
1.
2.
4.
5.
6.
7. TOTAL (Enter the total of Column 3 on D-20, \$ \$ \$ \$ \$ \$ \$ \$ \$ \$ \$ \$ \$ \$ \$ \$ \$ \$ \$
Schedule I-1 – Explanation of deductions claimed in Columns 5 and 6 of Schedule I.
Column No. Explanation Amount No. Explanation Amount No.
\$ \$

S	upplemental Information						
1.	STATE OR COUNTRY OF INCORPORATION	2.(a) DATE OF IN	CORPORATION	2.(b) D	ATE BUSINESS BEGAN IN DC	3. IRS SERVICE CENTER W WAS FILED FOR PERIOD	HERE FEDERAL RETURN COVERED BY THIS RETURN
4.	THE CORPORATION'S BOOKS ARE IN THE CARE OF -			5. LOC	ATED AT –		
6.	During 2014, has the Internal Revenue Service adjustments to your federal income tax return, returns with the IRS? YES NO If "YES", please submit separately a detailed st submitted, to the address shown on page 7 und	or did you file a	any amended		If you have already pro a detailed statement, on it was sent.		MM/DD/YYYY
7.	Is this corporation unitary with a partnership or another corporation?		YES	NO	If yes, explain:		
8.	Is this return made on the accrual basis?		YES	NO	If no, indicate basis	used: Cash Basis	Other (specify)
9.	Did you file a franchise tax return with DC for the year 2013?		YES	O NO	If no, state reason		
10	D. Did you withhold DC income tax from wages pa DC resident employees during 2014?	id to your	YES	NO	If no, state reason:		
11	. Did you file annual information returns, federal tand 1099, relating to payment of dividends and 2014?		YES	NO			
12	(a) Has the business been terminated?		YES	NO	If yes, explain and g	ive date:	
	(b) Have you moved out of DC?		YES	O NO			
12	. Did you file an annual ballpark fee return?		YES	O NO			

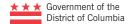


Worldwide Combined Reporting Election Form



	EW. O. KEEN		
FEIN/SSN of Designated Agent	Fill in if FEIN Fill in if SSN	Taxable Year YYYY	Worldwide
Name of Designated Agent			Telephone number
Business address line #1			
Business address line #2			
City		State Zip	code +4
In accordance with the pro hereby made to report on a			combined reporting regulations, election is
•	ined reporting election is t		e to the tax year it is made and all years
	se based on extraordinary	hardship due to unfores	of the ten-year period, only upon written een changes in DC tax statutes, law or ue.
• Upon the expiration of the election.	ten-year period, a taxpaye	er may withdraw from th	e worldwide unitary combined reporting
Withdrawal must be made years, subject to the same	in writing within one year conditions as applied to t	r of the expiration of the he original election.	election and is binding for a period of ten
Date Beginning Tax Period: M	1MDDYYYY	Date Ending	Tax Period: MMDDYYYY
Authorized Signature			
Printed Name		Date	
	designated agent has authorized		embers of the combined group, and that I have examine

i
- !
i
i
i i
!
- 1
!
i
i i
1
i
- !
i i
1
!
!
i
į.
i
į
1
i
i i
!
!
i
i
1
1
1
i
l I
1
1





Important: Print in CAPITAL letters using black ink. Attach to your Form D-20 or D-30.



OFFICIAL USE ONLY Vendor ID# 0000

Tax	payer Identification Number Fill in if FEIN Fill in if filing a D-20 Retu	rn				
	Fill in if SSN Fill in if filing a D-30 Retu	rn				
Ent	er your business name					
D-2	20 Return					
	nrefundable Credits					
1	Economic Development Zone Incentives Credit (see worksheet).	1				00
2	Qualified High Technology Company Credit from Part F, DC Form D-20CR, from pub. 399.	2				00
3	Organ and Bone Marrow Donor Credit (see computation on reverse side). This credit may not be applied against the required minimum tax.	3				00
4	Job Growth Incentive Act	4				00
5	Enter alternative fuel credits. See instructions					
	5(a) Alternative fuel infrastructure. # of stations)				
	5(b) Alternative fuel vehicle conversion. # of vehicles)				
6	Total alternative fuel credits. Add Lines 5(a) and 5(b) only and enter here.	6				00
7		7				00
8	Total the nonrefundable D-20 credits, enter here and on Form D-20, Line 38.	8				00
Re	fundable Credits					
9	Qualified High Technology Company Retraining Costs Credit from Part G, DC Form D-20CR, from pub. 399.	9				.00
10		10				00
11	Total the refundable D-20 credits, enter here and on Form D-20, Line 41(c).	11				00
D-:	80 Return					
No	nrefundable Credits					
12	Economic Development Zone Incentives Credit (see worksheet).	12				00
13	Organ and Bone Marrow Donor Credit (see computation on reverse side). This credit may not be applied against the required minimum tax.	13				00
14	Job Growth Incentive Act	14				00
15	Enter alternative fuel credits. See instructions					
	15(a) Alternative fuel infrastructure. \$ 00 # of stations)				
	15(b) Alternative fuel vehicle conversion # of vehicles)				
16	Total alternative fuel credits. Add Lines 15(a) and 15(b) only and enter here.	16				00
17		17				00
	Total the nonrefundable D-30 credits, enter here and on Form D-30, Line 38.	18	$\forall \uparrow$	\forall		00
_						

Schedule UB Instructions

Qualified High Technology Companies

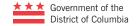
If you claim credits on Lines 2 or 9 above, attach a copy of your DC Form D-20CR to the D-20.

Organ and Bone Marrow Donor Credit

An employer who provides an employee with paid leave to donate an organ (up to 30 days leave) or to donate bone marrow (up to 7 days leave) is eligible to claim a credit against the franchise tax. The credit is equal to 25% of the salary paid to the employee during the leave period. If you take the credit, you may not also deduct the salary paid to the donor employee for that period. This credit is not available if the employee is eligible for leave under the Family and Medical Leave Act of 1993.

	•	e Marrow Donor Credit omputation —	
Column 1 Credit Category	Column 2 Total Paid Leave	Column 3 Leave Credit Calculation	Column 4 Total Credit
Organ Donor(s)	Total Paid Leave Wages \$	Col 2 amt. × 25% \$	\$
Bone Marrow Donor(s)	Total Paid Leave Wages \$	Col 2 amt. × 25% \$	\$
		Total of Col. 4. Enter here and on Schedule UB.*	

^{*}Line 3 of Schedule UB for D-20 filers Line 13 of Schedule UB for D-30 filers



2014 D-20 Corporation Franchise Tax Return

Important: Print in CAPITAL letters using black ink.

					1 1 0 2 0	0 1 1 0 0 0 0	
	Fed	eral Employer I.D. Number	Number of bus	siness locations	0	FFICIAL USE ONLY Vendor I	D# 0000
			In DC:	Outside DC:			
	Nam	e of corporation			Tax period ending (MI	MYY) Fill in if Amende	ed Return
	Ļ.					Fill in if Final Re	eturn
	Busir	ess mailing address #1				Fill in if Certified	
	<u> </u>	"				Fill in if Combin *You must fill in the Designate	ed Report* d Agent info below
	Busi	ness mailing address #2				Fill in if Worldw	ide**
	City				State Zip Code -	**Worldwide form must be file + 4	d with this return
	Desig	gnated Agent Name			Designated	d Agent FEIN	
	• RE	AD INSTRUCTIONS BEFORE PREPARING RE	TURN • (To allocate Non-	Business Items, see instructions)	If amount is zero	Enter dollar amounts only. o, leave line blank; if minus, enter amou	nt and fill in oval.
GROSS INCOME	1	Gross receipts, minus returns and a	allowances.		1 \$.00
	2	Cost of goods sold (from D-20 Sche Attach statement.	edule A) and/or ope	rations.	2 \$		00
	3	Gross profit from sales and/or opera Line 1 minus Line 2.	ations.	Fill in if minus:	3 \$		00
	4	Dividends from Form D-20, Schedule B	3.	4 \$.00	
	5	Interest. Attach statement.		5 \$		00	
	6	Gross rental income from D-20, Scheo	dule I, Column 3.	6 \$		00	
	7	Gross royalties. Attach statement.		7 \$.00	
	8(a	Net capital gain. Attach copy of federal	l Form 1120, Schedule	e D.	8(a)\$		00
	(b	Ordinary gain (loss) from Part II, fed. F	orm 4797, attach cop	y Fill in if minus:	8(b)\$		00
	9	Other income (loss). Attach statemen	nt.	Fill in if minus:	9 \$.00
	10	Total gross income. Add Lines 3–9.		Fill in if minus:	10 \$.00
	11	Compensation of officers from Form	D-20, Schedule C.		11 \$		00
	12	Salaries and wages.			12 \$.00
	13	Repairs.			13 \$		00
	14	Bad debts.			14 \$.00
	15	Rent			15 \$.00
EDUCTIONS	16	Taxes from Form D-20, Schedule D.			16 \$.00
JCTI	17(a) Interest payments	\$	00			
EDL	(o) Minus nondeductible payments to rela	ated entities \$.00 =	17c\$		00
	18	Contributions and/or gifts. Attach st	tatement.		18 \$.00
	19	Amortization. Attach a copy of your fe	ederal Form 4562.		19 \$		00
	20	Depreciation. Attach a copy of your fearly additional federal sec. 179 expens			20 \$		00
	21	Depletion. Attach statement.			21 \$		00
	22(a) Enter royalty payments made	\$	00			
	(Minus nondeductible payments to relate	ated entities \$	00 =	22c\$		00

Taxpayer Name: Federal Employer I.D. Number: DEDUCTIONS 24 25 ENTER DOLLAR AMOUNTS ONLY 23 00 23 Pension, profit-sharing plans. Fill in if minus: 24 00 Other deductions. Attach statement. 00 25 Total deductions. Add Lines 11–24. 00 26 Net income. Line 10 minus Line 25. Fill in if minus: 26 00 27 Net operating loss deduction. (For years before 2000.) 27 00 28 Net income after net operating loss deduction. Fill in if minus: 28 Line 26 minus Line 27. 00 29 (a) Non-business income/state adjustment. Attach statement. Fill in if minus: 29a 00 (b) Expense related to non-business income. Attach statement. 29b (c) 29(a) minus 29(b).

Net income subject to apportionment.

Line 28 minus Line 29(c).

DC apportionment factor from Form D-20, Schedule F, col. 3, Line 6.

Net income from trade or business apportioned to DC. Line 30 amount multiplied by Line 31 factor.

33 Other income/deductions attributable to DC.

Fill in 00 (c) 29(a) minus 29(b). Fill in if minus: 29c 00 Fill in if minus: 30 31 32 00 Fill in if minus: 00 Other income/deductions attributable to DC. 33 Fill in if minus: Attach statement. 00 34 34 Total taxable income before apportioned NOL Fill in if minus: deduction. Line 32 plus or minus Line 33. 00 35 35 Apportioned NOL deduction. (Losses occurring in year 2000 and later.) 36 Total DC taxable income. Line 34 minus Line 35. 00 Fill in if minus: 36 37 Tax 9.975% of Line 36 00 37 00 38 Minus nonrefundable credits from Schedule UB, Line 8 38 00 CREDI 00 40 Net tax. Line 37 minus Line 38. The minimum tax is \$250 if DC gross receipts 40 are \$1M or less or \$1,000 if DC gross receipts are greater than \$1M. Payments and refundable credits:

(a) Tax paid, if any, with request for paid with original return if this

(b) 2014 estimated franchise tax paymouth of the paid with original return if this considerable credits from Schedule Add lines 41(a), 41(b) and 41(c). 00 41a (a) Tax paid, if any, with request for an extension of time to file or paid with original return if this is an amended return. 00 41b (b) 2014 estimated franchise tax payments. 00 (c) Refundable credits from Schedule UB. Line 11. 41c 00 42 00 Tax due. If Line 40 amount is larger, subtract Line 42 from Line 40. 43 Will this payment come from an account outside the U.S.? Yes No See instructions. 00 44 Overpayment. If Line 42 amount is larger, subtract Line 40 from Line 42. 44 00 45 Amount you want to apply to your 2015 estimated franchise tax. 45 Amount to be refunded. Line 44 minus Line 45. 00 Will this refund go to an account outside of the U.S.? Yes No See instructions. 46 00 47 **Underestimated penalty** (Fill in oval if D-2220 attached) Under penalties of law, I declare that I have examined this return and, to the best of my knowledge, it is correct. Declaration of paid preparer is based on the information available to the preparer. **PLEASE HFRF** Title Date Officer's signature Telephone number of person to contact PAID PREPARER Preparer's signature (if other than taxpayer) Date Firm name Firm address

Preparer's PTIN

If you want to allow the preparer to discuss this return with the Office

of Tax and Revenue fill in the oval.

Round cents to the nearest dollar. If an amount is zero, make no entry.

Nound cents to the hearest donal. If all amount		·		·						
Schedule A - Cost of Goods Sold (See specific instru	ctions f	or Line 2.)		Schedule B - Dividends (See specific instructions for Line 4.)						
1. Inventory at beginning of year	. \$				NAME AND ADDR	A	AMOUNT			
Merchandise bought for manufacture or sale								\$		
Salaries and wages Other costs per books (attach statement)				\vdash						
(Additional federal bonus depreciation is not allowable.)										
5. Total	\$			 						
6. Minus: Inventory at end of tax year				_						
7. Cost of goods sold (Enter here and on D-20 Line 2.)	\$									
Method of inventory valuation:										
				Total	Dividends			\$		
				Minu	us deduction for Su	bpart F Income.				
					us deduction for div lly-owned subsidary		rom			
				тот	AL (Enter here and	on D-20, Line 4.)	\$		
Schedule C - Compensation of officers (See spec	eific in:	struction	s for Lir		·	,		<u> </u>		
				ol. 3		Corporation	Col. 6	Т	Col. 7	
Col. 1 Name and Address of Officer	Official Title Percent of Time Stock Owned		Amount		Expense					
				siness	Col. 4 Common	Col.5 Preferred	of Compensation		Account Allowances	
				%	%	%	\$	\$		
				, •		, ,	ľ	ľ		
								\top		
				%	%	%				
			_					+		
				0/	0/	0/				
				%	%	%				
					1			十		
				%	%	%				
								+		
TOTAL COMPENSATION OF OFFICERS (Enter here a		· ·	ne 11.)			\$	丄		
Schedule D - Taxes (See specific instructions for	r Line	_								
EXPLANATION		\$ AM	OUNT	-		EXPLANATION		A \$	AMOUNT	
		Φ		-				1		
								\top		
					TOTAL (Enter here	and on D-20, Lin	e 16.)	\$		
Schedule E - Reconciliation of the net income r 1. Taxable income before net operating loss deduction and sp		ed on F	ederal	and D	C returns					
deductions (page 1 of your Federal corporate return).	cciai	\$		7.	Total DC taxable in	ncome reported (fr	om D-20, Line 36). \$		
UNALLOWABLE DEDUCTIONS AND ADDITIONAL INCOME										
2. Income taxes (see specific instructions for line 16).				NO	ON-TAXABLE INCO	ME AND ADDITIO	NAL DEDUCTION	S		
3. DC income taxes and franchise taxes imposed by DC Revenue Act of 1947, as amended.				8.	Net income apport	cioned or allocated	I to outside DC.			
4. Interest on obligations of states, territories of the U.S. or any Political Subdivision thereof.				1.	Other non-taxable including NOL (ite		ional deductions			
5. Other unallowable deductions and additional income (item	,				(a)					
include additional federal bonus depreciation and additional IRC § 179 expenses).	al									
(a)				\dashv	(b)			\vdash		
(b)				-				\vdash		
6. TOTAL of Lines 1–5.		\$		10	D. TOTAL of Lines 7	/, 8 and 9.		\$		




Schedule F - DC apportionment factor (See instructions.)							
Round cents to the nearest dollar. If an amount is zero, leave the lin	e blank.				C	arry all f	factors to six decimal places
PROPERTY FACTOR: Average value of real estate and tangible		Column 1 TOTAL			Column 2 in DC		Column 3 Factor (Column 2 divided by Column 1)
personal property owned or rented to and used by the corpora- tion. (Financial institutions do not need to complete this item.)	\$		00 9	\$		00	
PAYROLL FACTOR: Total compensation paid or accrued by the corporation.	\$		00	\$.00	
SALES FACTOR: All gross receipts of the corporation other than gross receipts from non-business income.	\$		00	\$.00	
4. SALES FACTOR: Enter factor from Column 3, Line 3	\$		00	\$.00	
5. SUM OF FACTORS: (Lines 1 through 4.)	\$		00	\$.00	
6. DC APPORTIONMENT FACTOR: Line 5, Col 3 divided by 4 if there are 4 denominators. If 3 entries or less in Col. 1, divide Line 5, Col. 3 by the actual number of factors in Col. 1. Enter on D-20, Line 31.							

Sche	dule 1 - Combined Report Tax Due					
Tax Due	Tax Due	Tax Due	Tax Due			
Intercompany Eliminations	Total Before Eliminations	Designated Agent	Member 1			
Tax Due	Tax Due	Tax Due				
Member 3	Member 4	Member 5				
	Tax Due Intercompany Eliminations	Tax Due Intercompany Eliminations Total Before Eliminations Tax Due Total Due Tax Due Tax Due	Intercompany Eliminations Total Before Eliminations Designated Agent Tax Due Tax Due Tax Due			

edule G - Balance Sheets	Beginning of	Taxable Year	End of Ta	xable Year
	(A) Amount	(B) Total	(A) Amount	(B) Total
1. Cash				
2. Trade notes and accounts receivable				
(a) MINUS: Allowance for bad debts				
3. Inventories				
4. Gov't obligations: (a) U.S. and its instrumentalities				
(b) States, subdivisions thereof, etc				
5. Other current assets (attach statement)				
6. Loans to stockholders				
7. Mortgage and real estate loans				
8. Other investments (attach statement)				
9. Buildings and other fixed depreciable assets				
(a) MINUS: Accumulated depreciation		-		
10. Depletable assets				
(a) MINUS: Accumulated depletion				
11. Land (net of any amortization)				
12. Intangible assets (amortizable only)				
(a) MINUS: Accumulated amortization		-		
13. Other assets (attach statement)				
14. TOTAL ASSETS				
15. Accounts payable				
16. Mortgages, notes, bonds payable in less than 1 year.				
17. Other current liabilities (attach statement)				
18. Loans from stockholders				
19. Mortgages, notes, bonds payable in 1 year or more				
20. Other liabilities (attach statement)				
21. Capital stock: (a) Preferred stock				
(b) Common stock		†		
22. Paid-in or capital surplus (attach statement)				
23. Retained earnings - Appropriated (attach statement)				
24. Retained earnings - Unappropriated				
25. MINUS: Cost of treasury stock		()		(
26. TOTAL LIABILITIES AND CAPITAL		,		•

1. Net income per books
3. Excess of capital losses over capital gains 4. Taxable income not recorded on books this year (itemize) . 5. Expenses recorded on books this year and not deducted on this return (itemize). (a) Depreciation \$. (b) Depletion \$. (c) Depletion \$. 5. TOTAL of Lines 1 through 5 \$. Schedule H-2 - Analysis of Unappropriated Retained Earnings per Books 1. Balance at beginning of year \$. 2. Net income per books
5. Expenses recorded on books this year and not deducted on this return (itemize). (a) Depreciation \$ (b) Depletion \$ (b) Depletion \$ (b) Depletion \$ (b) TOTAL of Lines 7 and 8 \$ 10. Taxable Income (federal Form 1120, page 1, line 28 should equal Line 6 minus Line 9 of this Schedule.) \$
1. Balance at beginning of year
2. Net income per books
6. Other decreases (itemize). 7. TOTAL of Lines 5 and 6
4. TOTAL of Lines 1, 2 and 3. \$ 8. Balance at end of year (Line 4 minus Line 7) \$ Schedule I – Income from Rent Col. 2 Kind of Property Property Amount of Rent Col. 3 Gross Amount of Rent Federal Form 4562) \$ \$ \$ \$ \$ 2. \$ \$
Schedule I – Income from Rent Col. 2 Kind of Property Col. 3 Gross Amount of Rent Col. 3 Gross Amount of Rent Col. 4 Depreciation* or Amortization (Per Federal Form 4562) (Explain in Sch. I-1) \$ \$ \$ \$ \$
Col. 1 Address of Property Col. 2 Kind of Property Col. 3 Gross Amount of Rent Col. 3 Gross Federal Form 4562) S S Col. 4 Depreciation* or Amortization (Per Federal Form 4562) (Explain in Sch. I-1) S S S S
1.
2.
4.
5.
6.
7. TOTAL (Enter the total of Column 3 on D-20, \$ \$ \$ \$ \$ \$ \$ \$ \$ \$ \$ \$ \$ \$ \$ \$ \$ \$ \$
Schedule I-1 – Explanation of deductions claimed in Columns 5 and 6 of Schedule I.
Column No. Explanation Amount No. Explanation Amount No.
\$ \$

S	upplemental Information						
1.	STATE OR COUNTRY OF INCORPORATION	2.(a) DATE OF IN	CORPORATION	2.(b) D	ATE BUSINESS BEGAN IN DC	3. IRS SERVICE CENTER W WAS FILED FOR PERIOD	HERE FEDERAL RETURN COVERED BY THIS RETURN
4.	THE CORPORATION'S BOOKS ARE IN THE CARE OF -			5. LOC	ATED AT –		
6.	During 2014, has the Internal Revenue Service adjustments to your federal income tax return, returns with the IRS? YES NO If "YES", please submit separately a detailed st submitted, to the address shown on page 7 und	or did you file a	any amended		If you have already pro a detailed statement, on it was sent.		MM/DD/YYYY
7.	Is this corporation unitary with a partnership or another corporation?		YES	NO	If yes, explain:		
8.	Is this return made on the accrual basis?		YES	NO	If no, indicate basis	used: Cash Basis	Other (specify)
9.	Did you file a franchise tax return with DC for the year 2013?		YES	O NO	If no, state reason		
10	D. Did you withhold DC income tax from wages pa DC resident employees during 2014?	id to your	YES	NO	If no, state reason:		
11	. Did you file annual information returns, federal tand 1099, relating to payment of dividends and 2014?		YES	NO			
12	(a) Has the business been terminated?		YES	NO	If yes, explain and g	ive date:	
	(b) Have you moved out of DC?		YES	O NO			
12	. Did you file an annual ballpark fee return?		YES	O NO			



Worldwide Combined Reporting Election Form



	EW. O. KEEN		
FEIN/SSN of Designated Agent	Fill in if FEIN Fill in if SSN	Taxable Year YYYY	Worldwide
Name of Designated Agent			Telephone number
Business address line #1			
Business address line #2			
City		State Zip	code +4
In accordance with the pro hereby made to report on a			combined reporting regulations, election is
•	ined reporting election is t		e to the tax year it is made and all years
	se based on extraordinary	hardship due to unfores	of the ten-year period, only upon written een changes in DC tax statutes, law or ue.
• Upon the expiration of the election.	ten-year period, a taxpaye	er may withdraw from th	e worldwide unitary combined reporting
Withdrawal must be made years, subject to the same	in writing within one year conditions as applied to t	r of the expiration of the he original election.	election and is binding for a period of ten
Date Beginning Tax Period: M	1MDDYYYY	Date Ending	Tax Period: MMDDYYYY
Authorized Signature			
Printed Name		Date	
	designated agent has authorized		embers of the combined group, and that I have examine





Important: Print in CAPITAL letters using black ink. Attach to your Form D-20 or D-30.



OFFICIAL USE ONLY Vendor ID# 0000

Tax	payer Identification Number Fill in if FEIN Fill in if filing a D-20					
	Fill in if SSN Fill in if filing a D-30	Return				
Ent	er your business name					
	20 Return					
No	nrefundable Credits					
1	Economic Development Zone Incentives Credit (see worksheet).	1	\$		00	
2	Qualified High Technology Company Credit from Part F, DC Form D-20CR, from pub. 399.	2	\$		00	
3	Organ and Bone Marrow Donor Credit (see computation on reverse side). This credit may not be applied against the required minimum tax.	3			00	
4	Job Growth Incentive Act	4		.0	00	
5	Enter alternative fuel credits. See instructions					
	5(a) Alternative fuel infrastructure. \$ # of stations	00				
	5(b) Alternative fuel vehicle conversion.	00				
6	# of vehicles Total alternative fuel credits. Add Lines 5(a) and 5(b) only and enter here.	6		0	00	
	RESERVED				00	
7		7	Ф Ф		00	
8	Total the nonrefundable D-20 credits, enter here and on Form D-20, Line 38. fundable Credits	8			,0	
9	Qualified High Technology Company Retraining Costs Credit	9		0	00	
5	from Part G, DC Form D-20CR, from pub. 399.	3				
10		10	o \$.0	00	
11	Total the refundable D-20 credits, enter here and on Form D-20, Line 41(c).	11	1 \$.0	00	
D-3	30 Return					
No	nrefundable Credits					
12	Economic Development Zone Incentives Credit (see worksheet).	12	2 \$		00	
13	Organ and Bone Marrow Donor Credit (see computation on reverse side). This credit may not be applied against the required minimum tax.	13	3 \$	0	00	
14	Job Growth Incentive Act	14	4 \$.0	00	
15	Enter alternative fuel credits. See instructions					
	15(a) Alternative fuel infrastructure. \$ # of stations	00				
	15(b) Alternative fuel vehicle conversion # of vehicles	00				
16	Total alternative fuel credits. Add Lines 15(a) and 15(b) only and enter here.	16	s \$	0	00	
					00	
17 RESERVED 17 \$						
18	18 Total the nonrefundable D-30 credits, enter here and on Form D-30, Line 38.					

Schedule UB Instructions

Qualified High Technology Companies

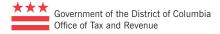
If you claim credits on Lines 2 or 9 above, attach a copy of your DC Form D-20CR to the D-20.

Organ and Bone Marrow Donor Credit

An employer who provides an employee with paid leave to donate an organ (up to 30 days leave) or to donate bone marrow (up to 7 days leave) is eligible to claim a credit against the franchise tax. The credit is equal to 25% of the salary paid to the employee during the leave period. If you take the credit, you may not also deduct the salary paid to the donor employee for that period. This credit is not available if the employee is eligible for leave under the Family and Medical Leave Act of 1993.

Organ and Bone Marrow Donor Credit — Computation —						
Column 1 Credit Category	Column 2 Total Paid Leave	Column 3 Leave Credit Calculation	Column 4 Total Credit			
Organ Donor(s)	Total Paid Leave Wages \$	Col 2 amt. × 25% \$	\$			
Bone Marrow Donor(s)	Total Paid Leave Wages \$	Col 2 amt. × 25% \$	\$			
		Total of Col. 4. Enter here and on Schedule UB.*				

^{*}Line 3 of Schedule UB for D-20 filers Line 13 of Schedule UB for D-30 filers





IMPORTANT: Please read the instructions on the reverse before completing this form

No penalty is due and this form sl Your tax liability on taxable income after deducting DC applicable credit		han \$1001 or
	Daytime telephone number	
Person to contact if there are questions	Social Security Number (SSN)	or
Business Name (from your D-20 or D-30 return)	Federal Employer Identification Number (FEIN)	

B. You have made the required periodic DC estimated franchise tax payments and the total is equal to or more than 110% of last year's taxes or 90% of the current year's taxes. Note: In order to use the prior year 110% exception, you must have filed a DC franchise tax return last year and you must have been in business in DC for the entire year.

	Computation of Underp	ayment			
2	2014 DC franchise tax liability from Forms D-20, or D-30. Multiply the amount on Line 1 by 90% (.90). 2013 DC franchise tax liability from Forms D-20, or D-30 X 110%	%.	\$ \$ \$		
5	Minimum estimated tax requirement for tax year 2014 (lesser of L Multiply the amount on Line 4 by 25% (.25). Note: If your income was not evenly received over 4 periods, see instructions on treverse of this form on the "Annualized Income" method.). \$ \$		
			Due date o	of Payments	
	dates shown are for calendar year; for fiscal year, use the 15^{th} day of the 4^{th} , 9^{th} and 12^{th} months after the end of the fiscal year.	1 st Period 04/15/14	2 nd Period 06/15/14	3 rd Period 09/15/14	4 th Period 12/15/14
	Enter the amount from Line 5 or the annualized amount in each period (the 2^{nd} period includes the 1^{st} period amount, 3^{rd} period includes the 1^{st} and 2^{nd} period amounts, the 4^{th} period includes all period amounts).				
(Check here if you are using the "Annualized Income" method.				
7	DC estimated taxes paid each period (the 2^{nd} period includes the 1^{st} period amount, 3^{rd} period includes 1^{st} and 2^{nd} period amounts, the 4^{th} period includes all period amounts).				
8	Underpayment each period (Line 6 minus Line 7).				
9	Penalty Factors.	.0175	.0265	.0262	.0348
10	Line 8 multiplied by Line 9.				

Revised 09/14 D-2220 page 1

Instructions for Underpayment of Estimated Tax by D-20 or D-30 Filers

Estimated Tax Penalty

DC law requires any business that expects its DC franchise tax liability to exceed \$1000 for the tax year to file a declaration of estimated franchise tax using the payment vouchers in:

- D-20ES Declaration of Estimated Franchise Tax for Corporations; or
- D-30ES Declaration of Estimated Franchise Tax for Unincorporated Businesses.

The law states that any business required to file and pay estimated tax that fails to pay the amount required by the due date is subject to an underpayment of estimated franchise tax penalty and interest.

When is a penalty assessed for Underpayment of Estimated Franchise Tax?

A 10% penalty, compounded daily, is assessed if your total DC estimated franchise tax payments compared to your DC franchise tax liability do not equal at least the smaller of:

- 90% of the tax due (Line 37) on your 2014 DC franchise tax return;
 or
- 110% of the tax due (Line 38) on your 2013 DC franchise tax return (consisting of 12 months).

You must have filed a 2013 DC franchise tax return to use the 110% exception.

A penalty will be assessed if any statement made on an estimated tax payment voucher is not true and accurate to the best of the signatory's knowledge.

Are there any exceptions?

You are not subject to the penalty for underpayment of estimated franchise tax if:

- You had no DC franchise tax liability for the tax year 2013 and in that year, you did business in DC for the entire 12 months;
- The franchise tax due for 2014, minus any estimated tax payments, is less than \$1001;
- Your total DC estimated franchise tax payments are equal to or greater than 110% of your 2013 DC franchise tax liability for the entire year; or
- Your remaining tax due after totaling all credits and estimated tax payments is less than 10% of your total DC franchise tax liability (Line 43 of the D-20 and D-30) for the year.

When do you use this form?

- You may use this form to calculate your penalty. If you do, attach it
 to your tax return and add any penalty and interest you calculate to
 the amount on Line 47 of Forms D-20 or D-30. Fill-in the oval if the
 D-2220 is attached. If you do not wish to calculate the penalty and
 interest, OTR will do it when your return is processed and will notify
 you of the amount due.
- You may also complete this form if you believe the penalty amount assessed by OTR for underpayment of estimated franchise tax is incorrect.

How do you file this form?

Attach it to your return if you complete the form <u>before</u> filing your tax return. If you complete the D-2220 <u>after</u> filing and receiving a notice of penalty assessment, send it to:

Office of Tax and Revenue 1101 4th St SW, 2nd Floor Washington DC 20024

Completing this form

Line 1

Enter the amount from your 2014 D-20 or D-30 (Line 37).

Line 2

Multiply the amount on Line 1 by 90% (.90). Your estimated franchise tax payments must be equal to or greater than this amount.

Line 3

Enter 110% of the amount from your 2013 DC Forms D-20 or D-30, Line 38. If your 2013 return was amended or corrected, multiply 110% times the corrected amount.

Line 4

Enter the lesser of the amounts on Line 2 and Line 3. If you did not file a DC franchise tax return for 2013, you may only use Line 2. This is your minimum estimated franchise tax payment for 2014.

Line 5

Multiply the amount on Line 4 by 25% (.25). This gives you an even distribution of your tax liability over the four periods of the tax year.

Line 6

Enter the amount required from Line 5 under each of the payment columns. For example, if Line 5 is \$2000, you would enter \$2000 for the 1st period, \$4000 for the 2nd period, \$6,000 for the 3rd period and \$8,000 for the 4th period.

Annualized income method: If your income was different for each period, determine the percentage for each period (divide the period income by the full year's income). Multiply Line 4 by each period's percentage and enter the amounts earned by period on Line 6. Accumulate the periodic amounts as shown above. Check the "Annualized Income" box.

Line 7

Enter the amount of estimated franchise tax payments made in each period. Include the amounts from the previous period with the 2nd, 3rd and 4th periods. For example, if your estimated payment amount is \$1,000 in each period, you would enter \$1,000 in the 1st period, \$2,000 in the 2nd period, \$3,000 in the 3rd period and \$4,000 in the 4th period.

Line 8 Underpayment each period

For each column, subtract Line 7 from Line 6. If Line 7 exceeds Line 6, you have no penalty. If there is an amount remaining, this is your periodic underpayment amount.

Line 9 Penalty Factors

These are the penalty factors by period.

Line 10

For each period, multiply the amount on Line 8 by the factor on Line 9. This is your penalty by period.

Line 11 Penalty

Add the amounts on Line 10 for each period. This is your total underpayment of estimated franchise tax penalty.

- If you are filing the D-2220 with your D-20 or D-30 return, include the penalty and any interest on the penalty in the amount you owe, enter the amount on Line 43 and pay the total amount with the return. Fill in the oval on Line 47 and attach the D-2220 to the return.
- If you are filing the D-2220 form separately, pay the amount you owe and attach to the D-2030P Payment Voucher, using the applicable mailing address.

Make the check or money order payable to the **DC Treasurer.**

D-2030P PAYMENT VOUCHER See instructions on back

Detach at perforation and mail the voucher, with payment attached. See mailing address on back.

2014 D-2030P Payment Voucher

Government of the District of Columbia

Important: Print in CAPITAL letters using black ink.

	Fill in if FEIN	Fill in	if for a D-20 Return	official use only Vendor ID# 0000	
Business name or Designated Agent name	Fill in if SSN	Fill in	if for a D-30 Return	Tax period ending MMYY	
Business mailing address line #1					
Business mailing address line #2					
City			Sta	ate Zip Code + 4	
Amount of payment \$				er dollars only. To avoid penalties and interest, your arked no later than the due date of your return.	
Revised 09/14		2014 D-2 Payment V			
*** Government of the District of Columbia 2014	D-2030P Pav	ment Vo	ucher		
Government of the District of Columbia 2014	D-2030P Pay	ment Vo	ucher		
Important: Print in CAPITAL letters us Taxpayer Identification Number	sing black ink.			1 4 2 3 0 0 1 1 0 0 0 0 OFFICIAL USE ONLY	•
Important: Print in CAPITAL letters us Taxpayer Identification Number	-	rill in	if for a D-20 Return	OFFICIAL USE ONLY Vendor ID# 0000	
Important: Print in CAPITAL letters us Taxpayer Identification Number Business name or Designated Agent name	sing black ink.	Fill in O	if for a D-20 Return	OFFICIAL USE ONLY	•
Important: Print in CAPITAL letters us Taxpayer Identification Number	sing black ink.	Fill in O	if for a D-20 Return	OFFICIAL USE ONLY Vendor ID# 0000	
Important: Print in CAPITAL letters us Taxpayer Identification Number Business name or Designated Agent name	sing black ink.	Fill in O	if for a D-20 Return	OFFICIAL USE ONLY Vendor ID# 0000	
Important: Print in CAPITAL letters us Taxpayer Identification Number Business name or Designated Agent name Business mailing address line #1	sing black ink.	Fill in O	if for a D-20 Return if for a D-30 Return	OFFICIAL USE ONLY Vendor ID# 0000	
Important: Print in CAPITAL letters us Taxpayer Identification Number Business name or Designated Agent name Business mailing address line #1 Business mailing address line #2	sing black ink.	Fill in Fill in	if for a D-20 Return if for a D-30 Return Sta	OFFICIAL USE ONLY Vendor ID# 0000 Tax period ending MMYY	

Instructions for D-2030P PAYMENT VOUCHER – please print clearly

Use the D-2030P Payment Voucher to make any payment due on your D-20 or D-30 return.

- Do not use this voucher to make estimated tax payments.
- Enter your Taxpayer Identification Number. Fill in the oval indicating if this is your FEIN or SSN.
- Enter name and address exactly as they appear on your return.
- Enter the amount of your payment.
- Make the check or money order payable to the DC Treasurer.
- Write your FEIN/SSN, tax period and type of return filed (D-20 or D-30) on the payment.
- Staple your check or money order to the D-2030P voucher only. Do not attach your payment to your D-20 or D-30 return.
- Mail the D-2030P with, but not attached to, your D-20 or D-30 tax return in the envelope provided in this tax booklet. If you do not have the return envelope, make sure to address your envelope to: for D-20, Office of Tax and Revenue PO Box 96166, Washington DC 20090-6166, for the D-30 to: Office of Tax and Revenue PO Box 96165 Washington, DC 20090-6165.

Notes:

- If your payment exceeds \$5,000 in any period, you must pay electronically. Visit www.taxpayerservicecenter.com.
- For electronic filers, in order to comply with banking rules, you will be asked the question "Will the funds for this payment come from an account outside of the United States". If the answer is yes, you will be required to pay by money order (US dollars) or credit card. Please notify this agency if your response changes in the future. If your payment is rejected, you may be subject to the District's dishonored check fee and additional penalties and interest.

FR-128 Extension of Time to File a DC Franchise or Partnership Return Worksheet ENTER DOLLAR AMOUNTS ONLY

1 Total estimated franchise tax liability for the tax period.

Revised 09/14

00

2 Estimated franchise tax payments (include	de any tax overpayment credit).	2 \$.00
3 Other payments.		3 \$.00
4 Total payments and credits (add Lines 2 a	and 3).	4 \$.00
5 Balance due (Line 1 minus Line 4). Paymer form or your request will be denied. (Note: y penalty and interest on any tax due and not p	nt in full must be submitted with this ou will be subject to the failure-to-pay	5 \$.00
Detach at perforation and mail the vou	cher, with payment attached, to th	e Office of Tax and Revent	ue. (See addresses on back)
Government of the District of Columbia 2014 FR-12	28 Extension of Time to File a DC Franchise		
<u> </u>	or Partnership Return	1 4 1 2 8 0	1 1 0 0 0 0
Taxpayer I.D. Number Fill in	if FEIN		or ID# 0000
Business Name or Designated Agent name	if SSN	Tax period ending MMYY	
Business mailing address			
City A 6 or 7 month extension of time to file until	15, 2015, for calendar year 201	State Zip Code +4	, for fiscal year ending
, is requested for the following return:		,	
(fill in one): D-20 D-30 D-65	Payment submitted with this	s form \$.00
Revised 09/14	2014 FR-128 P1 Extension of Time to File a DC	Franchise or Partnership Return	
Government of the District of Columbia Important: Print in CAPITAL letters using black ink.	28 Extension of Time to File a DC Franchise or Partnership Return	1 4 1 2 8	
Taypayer I.D. Number Fill in	if FEIN		CIAL USE ONLY
Fill in	if SSN		or ID# 0000
Business Name or Designated Agent name		Tax period ending MMYY	
Business mailing address			
City		State Zip Code +4	
A 6 or 7 month extension of time to file until	15, 2015, for calendar year 201	4, or until,	, for fiscal year ending
, is requested for the following return:		, 6	00
(fill in one): D-20 D-30 D-65	Payment submitted with this	s form D	.00

Instructions for Form FR-128

Purpose

Use Form FR-128 to request a 6-month extension of time to file a Corporation Franchise Tax Return (Form D-20), an Unincorporated Business Franchise Tax Return (Form D-30), a Partnership Return of Income (Form D-65), or a 7-month extension of time to file if you are a Combined Reporting filer.

When to file

The request for an extension of time to file must be submitted no later than the due date of the return.

Where to submit your request

Mail the completed FR-128 with your payment in full of any tax due for D-20 to: Office of Tax and Revenue, PO Box 96019 Washington, DC 20090-6019. For D-30 to: Office of Tax and Revenue, PO Box 96020 Washington, DC 20090-6020. For D-65 to: Office of Tax and Revenue, 1101 4th Street, SW, FL4, Washington, DC 20024. Make your payment out to the DC Treasurer. Include your FEIN or SSN, FR-128 and the tax year on the payment.

Note: If you are a Qualified High Technology Company please submit a completed DC Form QHTC-CERT with your extension request.

Extension of time to file

A 6-month extension of time to file (7-month extension for Combined Reporting filers) will be allowed if you complete this form properly, file it on time and PAY the full amount of any tax due shown on Line 5 of the Worksheet. When you file your return (D-20/D-30/D-65), attach a copy of the FR-128 which you filed. A separate extension request must be filed for each return. Blanket requests for extensions will not be accepted.

Federal extension forms

The Office of Tax and Revenue does not accept the federal application for an extension of time to file. **You must use DC Form FR-128.**

Additional extension of time

No additional extension of time to file will be granted beyond the 6-month extension unless the taxpayer is outside the continental limits of the United States. In that case, an additional extension up to 6 months may be granted, but in no case shall such extension be granted for more than one year.

Notes:

- If your payment exceeds \$5,000 in any period, you must pay electronically. Visit www.taxpayerservicecenter.com
- For electronic filers, in order to comply with new banking rules, you will be asked the question "Will the funds for this payment come from an account outside of the United States". If the answer is yes, you will be required to pay by money order (US dollars) or credit card. Please notify this agency if your response changes in the future. If your payment is rejected, you may be subject to the District's dishonored check fee and additional penalties and interest.

Dishonored Checks

You will be charged \$65 for any payment you send to OTR that is not honored by your financial institution.



D-20 NOL Net Operating Loss Deduction for Tax Years <u>Before</u> 2000

Complete a separate D-20 NOL for each business carrying forward a NOL. Please attach this form to your D-20.

Name of corporation			FEIN
Year	DC net income/loss	Losses claimed	Losses remaining
Oldest loss year	\$	\$	\$
Subsequent year 1			
2			
3			
4			
5			
6			
7			
8			
9			
10			
11			
12			
13			
14			
	Summary:	Total losses claimed.	Total losses remaining (to be carried forward).

• Enter loss on D-20, Line 27.

1.0
!
1
i
!
1
1
- !
i
1
i
!
1
I I
i
i
i
i
1
l I
1
i
- !
i
1
i
!
i
I I
i
!
- 1
!
1
i
i
1
1
1
i
i i
i
- 1

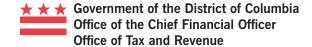


D-20 NOL Net Operating Loss Deduction for Tax Year 2000 and Later Complete a separate D-20 NOL for each business carrying forward a NOL. Please attach this form to your D-20.

Name of corporation		FE	FEIN		
Year	DC net income/loss	Losses claimed	Losses remaining		
Oldest loss year	\$	\$	\$		
Subsequent year 1					
2					
3					
4					
5					
6					
7					
8					
9					
10					
11					
12					
13					
14					
	Summary:	Total losses claimed.	Total losses remaining (to be carried forward).		

[•] Enter loss on D-20, Line 35.

1.0
!
1
i
!
1
1
- !
i
1
i
!
1
I I
i
i
i
i
1
l I
1
i
- !
i
1
i
!
i
I I
i
!
- 1
!
1
i
i
1
1
1
i
i i
i
- 1



Need assistance?

File or pay online: www.taxpayerservicecenter.com

Get tax forms Download forms at www.taxpayerservicecenter.com Request forms by mail: 202-442-6546

Pick up forms:

Office of Tax and Revenue 1101 4th St SW 2nd Floor 8:15 am–5:30 pm

Wilson Building 1350 Pennsylvania Av NW Lobby 7 am–7 pm **Reeves Center** 2000 14th St NW Lobby 7 am–7 pm

One Judiciary Square 441 4th St NW Lobby 7 am-7 pm

Ask tax questions; get tax forms preparation help free Visit our Walk-In Center, 1101 4th St SW 2nd Floor; or Contact our Customer Service Administration: 202-727-4TAX(4829)

Regular hours 8:15 am–5:30 pm Monday–Friday

Do you need help with this form?

Visit our Walk-In Center, at 1101 4th St SW 2nd Floor.

Are you unable to hear or speak?

Call the DC Relay Service, 202-727-3363.

[Spanish] Si necesita ayuda en Español, por favor llame al <u>(202) 727-4829</u> para proporcionarle un intérprete <u>de manera gratuita</u>.

[Vietnamese] Nếu quý vị cần giúp đỡ về tiếng Việt, xin gọi (202) 727-4829 để chúng tôi thu xếp có thông dịch viên đến giúp quý vị **miễn phí**.

Municipal Center

6:30 am-8 pm

300 Indiana Av NW Lobby

[French] Si vous avez besoin d'aide en Français appelez-le (202) 727-4829 et l'assistance d'un interprète vous sera fournie gratuitement.

[Amharic] በአግርኛ አርዳታ ከፊለጉ በ <u>(202) 727-4829</u> ይደውሉ። የ<u>ነፃ</u> አስተር<u></u>ዓሚ ይመደብልዎታል።

[Korean] 한국어로 언어 지원이 필요하신 경우 (202) 727-4829 로 연락을 주시면 **무료로** 통역이 제공됩니다.

[Chinese] 如果您需要用(中文)接受幫助,請電治 (202) 727-4829 將**免費**向您提供口譯員服務。